

Direct payments 2015-2020 Decisions taken by Member States:

State of play as from December 2018

Information note

This note provides an overview of the main features of the implementation of the direct payments for the period 2015-2020. It is based on the decisions taken by the Member States and notified to the Commission (as they stood in September 2018 for the chapters 1 to 3 of this note and in December 2018 for the greening component in chapter 4.

1. Introduction

Regulation (EU) No 1307/2013 and its delegated and implementing acts require Member States to notify to the Commission their decisions made in accordance with the underlying legal provisions. This was done in different steps.

By 1 August 2014, Member States had to notify to the Commission their main policy choices in respect of the direct payments' implementation and their corresponding financial allocations from claim year 2015:

- (1) Main policy choices in relation to the compulsory direct payment schemes (single area payment scheme/basic payment scheme (SAPS/BPS) and payment for young farmers (YFP)) and the voluntary schemes (redistributive payment, natural constraints payment (ANC), voluntary coupled support (VCS) and Small farmer scheme (SFS)), including their financial allocations.
- (2) For BPS, redistributive payment, ANC, VCS and SFS, **further detailed** requirements specifying the content and the justifications of the decisions.
- (3) Decisions taken by the Member States on **reduction of payments**, application of some schemes at the level of members of legal persons or groups including financial discipline, **minimum requirements** for receiving direct payments and decisions related to the **active farmer clause**.
- (4) Main policy choices as regards the "greening" component: equivalence, level of application of the ratio of permanent grassland, list of ecological focus areas (EFA) and use of corresponding conversion and/or weighting factors, application of collective/regional EFA, use of the EFA forest exemption. Additional detailed information on EFA was notified by 1 October 2014. Member States may review some of these choices annually.
- (5) Delayed decision regarding the **flexibility between pillars** for those Member States that did not transfer funds already for 2014.
- By 15 December 2014, Member States notified how they will grant the **greening payment** (national/regional flat-rate per hectare or as a percentage of the BPS) and whether they decided to designate additional sensitive areas where **permanent grassland** should not be converted or ploughed.
- By 31 January 2015, Member States notified their decisions regarding the **definitions** of permanent grassland and agricultural activity, the **payment for young farmers**, the **use of the national/regional reserves** for granting entitlements under the BPS, and the rules on **transfer** of payment entitlements.
- By 31 March of each year (since 2015), Member States applying SAPS notified their decisions regarding the granting of **transitional national aid** for the year in question.
- By 1 August 2015, Member States notified their possible reviews of the financial allocations for the overbooking of BPS and for YFP, as well as their potential review regarding the redistributive payment. The notified changes applied from claim year 2016.
- By 1 August 2016, Member States notified their possible reviews of the overbooking of BPS, the financial allocations for the YFP, for the Payment for areas with natural constraints and for the Voluntary Coupled Support, as well as their potential review regarding the redistributive payment. The notified changes applied from claim year 2017.
- By 1 August 2017, Member States notified their possible reviews of the overbooking of BPS, the financial allocations for YFP as well as their potential review regarding the redistributive payment and the flexibility between pillars. The notified changes applied from claim year 2018.

On 30 June 2017 Regulation (EU) 2017/1155 was published in the Official Journal of the European Union amending Delegated Regulation (EU) No 639/2014. For greening, among others, the amendments merged some of the EFA types and provided for an obligation for Member States to notify a period for checking compliance with the crop diversification obligation. For 2018 claim year, the choices on EFA are integrated within the notification due by 1 August 2017. The 2018 claim year is the second year when Member States notify their crop diversification period choices (due 1 August).

On 13 December 2017 Regulation (EU) 2017/2393 was published in the Official Journal of the European Union amending the four Basic Acts of the CAP (the so-called "Omnibus Regulation). With regard to Regulation (EU) 1307/2013, more flexibility has been given to Member States with respect to the definition of permanent grassland and the active farmer provision. Under greening, certain aspects were simplified and three new EFA types added. The scope of the young farmer payment has been extended. Clarifications and an annual review possibility have been introduced to the Voluntary Coupled Support, along with some more minor amendments.

By 31 January 2018, following the modification of the regulation, the SAPS MS could notify their decision to introduce overbooking (in analogy to 'BPS overbooking' that has existed since 2015) as from claim year 2018.

By 1 March 2018, following the modification of the regulation, Member States could notify their possible reviews of their decisions on definitions, the active farmer clause and the ecological focus area. The notified changes applied from claim year 2019.

By 1 August 2018, Member States could notify their possible reviews of the overbooking of the basic payment (SAPS and BPS), the financial allocations for YFP and VCS as well as their potential review regarding the flexibility between pillars and the reduction of payments. Those MS not having applied the redistributive payment up to CY2018 could also notify their potential decision to do so as from CY2019 as well as the respective percentage of the DP ceiling dedicated to this scheme. The notified changes applied from claim year 2019.

By 1 August 2018, Member States notified their possible reviews of their VCS decisions. The notified changes will apply as from claim year 2019.

Because of adverse weather events (exceptional heavy rainfalls/floods, snowfalls, drought) several derogation options from some greening rules were granted to the affected Member States for 2018 claim year. Each of these derogations carried a notification requirement including that of Member State's decision to apply particular derogations. They will be followed up with a view to assessing the impact in terms of both contribution to alleviating fodder shortages and reduction of the benefits for the environment.

This note summarises the main decisions only.

2. PROCEDURE

DG AGRI services have assessed the completeness and consistency of the notifications transmitted by Member States. Member States had to fill around 40 different ISAMM forms (depending on their political decisions) reflecting the numerous implementing decisions they had to take (more than 70). Where notifications were incomplete or unclear, bilateral contacts were taken with Member States to guide them in clarifying/adding information to their notifications. In line with the relevant regulatory framework, the Commission does not approve/reject the notifications and Member States remain the only ones responsible for the decisions they have taken in implementing the reformed CAP. Consequently, it was made

¹ Art 4(1)(h)

² Art 9

³ Art 44(2), (3), (4) and Art 46 (1), (2) and (4)

⁴ Art 50

⁵ Art 52(5) and (6), Art 52(10), Art 53(6)

⁶ Reduction of payments review – Art 11, Flexibility between pillars review- Art 14, Replenishment of the reserve- Art 31, SAPS overbooking – Art 36

clear to Member States that the exchanges with the Commission do not prejudge any findings on their final notifications and in no way rules out other investigations concerning the same subject or financial corrections in the future in the framework of clearance of accounts.

There are two exceptions to the general rule that the Commission does not approve/reject the decisions Member States notify:

- (1) The voluntary coupled support (VCS): If certain conditions specified under Article 55 of Regulation (EU) No 1307/2013 are met, a Member State may decide to allocate more than 13(+2)% of its national ceiling available for direct payments to VCS. Should this be the case, the Commission shall verify the fulfilment of these conditions, and, accordingly, approve, or reject the Member State support decision by way of an implementing act. Three Member States decided to use this possibility and received the Commission's approval (BE, FI, PT). In terms of the original support decisions, the respective implementing acts (approval in each case) were adopted in early 2015. In terms of their (optional) reviews notified by 1 Aug. 2016 (these three Member States opted for a review of their decisions), similar implementing acts (i.e. approvals in each case) were adopted in early 2017. As far as the review by 01/08/2018 is concerned, none of the above mentioned Member States (BE, FI, PT) reviewed their decisions for the period 2019-2020.
- (2) The **equivalence mechanism under greening**: for the eight Member States that by 2018 opted for equivalent practices under the greening (FR, IE, IT-Marche, NL, AT, PL, PT and UK-Scotland), the Commission had three months, counting from the day of complete notification, to react with comments, and seven months from the notification to possibly reject the Member States' choice(s) by way of an implementing act, pursuant to Article 10(4) of Commission Regulation (EU) No 641/2014. Further to intensive exchanges of view and subsequent modifications to the national schemes, the Commission was able to recognise them as equivalent by way of an internal Commission decision. In the years subsequent to the initial notification, the Commission applies the procedure only in case Member States notify changes to the previously assessed equivalent practices.

3. MAIN RESULTS PART I: DIRECT PAYMENTS EXCEPT GREENING1

3.1. Flexibility between pillars

The percentages of the annual financial envelope for direct payments⁷ (in the case of FR, LV, LT, UK, BE, CZ, DK, EE, DE, EL, NL, RO) and of the annual envelope available for Rural Development⁸ (for HR, MT, PL, SK, HU) that these Member States have decided to transfer to the other pillar are displayed in the following table.

Table 1: Flexibility between pillars

From DP to	RD in % of	national	ceilinas (max percentage 1	15%)
I I OIII DE LO	, IXD III /U UI	Hational	CCIIIIIGS (IIIax bercentage :	LJ /U /

Financial year	2015	2016	2017	2018	2019	2020
Claim year	2014	2015	2016	2017	2018	2019
FR	3.0%	3.3%	3.3%	3.3%	7.5%	7.5%
LV	7.5%	7.5%	7.5%	7.5%	7.5%	7.5%
UK	10.8%	10.8%	10.8%	10.8%	10.8%	10.8%
BE		2.3%	3.5%	3.5%	4.6%	4.6%
CZ		3.4%	3.4%	3.4%	1.3%	1.3%
DK		5.0%	6.0%	7.0%	7.0%	7.0%
DE		4.5%	4.5%	4.5%	4.5%	4.5%
EE		6.1%	14.3%	15.0%	14.9%	15.0%
EL		5.0%	5.0%	5.0%	5.0%	5.0%
NL		4.0%	4.1%	4.2%	8.3%	8.4%
RO		1.8%	2.3%	2.2%	0.0%	0.0%
LT					3.4%	6.5%

From RD to DP in % of national ceilings (max percentage 15% or 25% for some MS)

Financial year	2015	2016	2017	2018	2019	2020
Claim year	2014	2015	2016	2017	2018	2019
HR	15.0%	15.0%	15.0%	15.0%	15.0%	15.0%
MT	0.0%	0.8%	1.6%	2.4%	3.1%	3.8%
PL	25.0%	25.0%	25.0%	25.0%	25.0%	25.0%
SK	21.3%	21.3%	21.3%	21.3%	21.3%	21.3%
HU		15.0%	15.0%	15.0%	15.0%	15.0%

NB: Figures appear here rounded to one decimal (notifications include more decimals).

The total number of Member States that transferred funds from pillar I to pillar II amounts to 12. The total amount transferred over the 6 years is 7.12 billion EUR.

Five Member States have operated transfers from pillar II to pillar I. The total amount transferred over the 6 years is **3.4 billion EUR**.

The **net result** of all these transfers is thus a **total transfer from pillar I to pillar II of EUR 3.76 billion over 6 years.**

The financial annexes II and III to Regulation (EU) No 1307/2013 and I to Regulation (EU) No 1305/2013 have been amended accordingly via delegated act⁹.

Fixed in Annex II to Regulation of the European Parliament and the Council (EU) No 1307/2013

Fixed in Annex I to Regulation of the European Parliament and the Council (EU) No 1305/2013

Ommission Delegated Regulation (EU) No 1378/2014 of 17.10.2014, O.J. L367 of 23.12.2014, p.16

3.2. Main policy choices

An overview of the Member States' main policy choices is included in Table 2.

Table 2: Main policy decisions from CY 2018

	SAPS	Regionalised BPS in accordance with Article 23	Redistributive payment	No reduction of payment	Payment for areas with natural constraints	vcs	SFS
BE			√ 10	√ 11		✓	
BG	✓		✓			✓	✓
CZ	✓					✓	
DK					✓	✓	
DE		✓	✓	✓			✓
EE	✓					✓	✓
IE						✓	
EL		✓				✓	✓
ES		✓				✓	✓
FR		✓	✓	✓		✓	
HR			✓	✓		✓	✓
IT						✓	✓
CY	✓					✓	
LV	✓					✓	✓
LT	✓		✓	√ 12		✓	
LU						✓	
HU	✓					✓	✓
MT						✓	✓
NL						✓	
AT						✓	✓
PL	✓		✓			✓	✓
PT			✓			✓	✓
RO	✓		✓	✓		✓	✓
SI					✓	✓	✓
SK	✓					✓	
FI		✓				✓	
SE						✓	
UK		√ 13	√ 14			✓	
	10	6	10	6	2	27	15

¹⁰ Wallonia only

¹¹ Wallonia only

¹² Wallonia only

¹³ Except Northern Ireland and Wales

Wales only

- The 10 Member States currently applying the SAPS have decided to maintain this form of basic payment until the end of 2020¹⁵. This also means that no Member State has opted for the possibility to differentiate the SAPS payment which was conditioned to the need to switch to BPS by 2018 at the latest;
- Amongst the 18 other Member States, 6 opted for the possibility offered under Article 23 of the basic act to regionalise the BPS;
- A total of 10 Member States having implemented the redistributive payment in claim year 2018, will continue to do so in claim year 2019: BE (Wallonia only), BG, DE, FR, HR, LT, PL, PT¹⁶, RO and UK (Wales only). Amongst these, 6 have decided not to apply the reduction of payments mechanism. PL, BG and UK (Wales) grant the redistributive payment while applying the reduction of payments mechanism since 2015: while LT has decided to apply the reduction of payments as from CY 2019;
- 2 Member States (DK, SI) have put in place the ANC payment under the first pillar;
- 27 Member States have decided to keep implementing the VCS (the only one not applying VCS is DE). Neither review (as from CY2017 and as from CY2019) affected the number of these Member States (though several Member States decided to review the respective financial allocation and/or other elements of their support decisions)
- 15 Member States have implemented the SFS.

3.3. The corresponding financial allocations

In financial terms, the policy choices described in the previous section translate in the following shares of the national envelopes being used for each scheme:

- The so-called mechanism of **overbooking** of BPS/SAPS allows Member States to increase the amount for BPS/SAPS by up to 3% of Annex II after deduction of the greening payment. This mechanism allows compensation for expected unspent funds in BPS/SAPS and other DP schemes so that Member States can optimise the use of available funds. The percentage can be revised each year based on the experience of the previous year. The possibility to overbook the BPS ceiling exist since claim year 2015, while the possibility to apply the overbooking to SAPS is available to MS since claim year 2018.
- The share of the amount of direct payments available for EU-28 on the basis of Annex II of the basic act¹⁷ that is left for the basic payment (BPS/SAPS) amounts to 42.9% in 2018 and to 42.8% in 2019 in total before overbooking¹⁸, ranging between 38% (LT) and 68% (IE, LU, NL). MT is an exception in view of its decision to opt for the possibility to allocate up to EUR 3 million to VCS; it will thus grant only 12.4% of its Annex II amount in the form of BPS.
- In average (EU28), the Member States decided to allocate 10% of their national ceiling available for direct payments to VCS. Though some Member States decided to adjust their VCS envelope in the framework of the reviews so far (i.e. 2016 and 2018), this average share at EU level (i.e. around 10%) has remained roughly unchanged so far.
- The funds allocated to the **redistributive payment** are significantly lower than those potentially available for the scheme in accordance with the regulation (30%), with Member States having allocated **between 2 and 15% of their national envelope to**

All SAPS MS (except Estonia and Cyprus) opted for granting transitional national aid (TNA) in 2015.

Decision on granting TNA is annual and TNA can be granted in any year until 2020 as long as the Member State applies SAPS.

 $^{^{16}}$ PT decided to implement the redistributive payment as from claim year 2017

 $^{^{17}}$ Annex II to Regulation (EU) No 1307/2013 provides for national ceilings for direct payments

As provided for in Article 22(2) and 36(4) of Regulation (EU) No 1307/2013

the scheme for the year 2018. To be noted that the ceiling for the redistributive payment may be modified on a yearly basis; subject to a possible review.

- The allocation for the young farmer scheme and the overbooking of BPS and SAPS have been modified by some MS with effect from 2018 and, in some cases, subsequent years. That has an effect on the BPS allocation from 2018 onward.
- The estimated needs for the YFP on average for the EU were 1.16% of total DP in 2018 and 1.17% in 2019.
- For 2018, 13 out of 18 Member States applying BPS and 3 out of 10 Member States applying SAPS have decided to use this possibility to a certain extent: BE, DE, IE, EL, ES, HR, IT, CY, NL, AT, PT,RO, SI, SK, FI and SE.

	2015	2016	2017	2018	2019	2020
BE	3,0%	3,0%	3,0%	3,0%	3,0%	3,0%
DE	0,50%	0,50%	0,50%	0,50%	0,50%	0,50%
IE	0,60%	0,74%	0,60%	0,60%	0,60%	0,60%
EL	3,0%	3,0%	3,0%	2,0%	2,0%	2,0%
ES	3,0%	3,0%	3,0%	3,0%	3,0%	3,0%
HR	0,50%	3,0%	3,0%	3,0%	3,0%	3,0%
IT	3,0%	3,0%	3,0%	3,0%	3,0%	3,0%
CY				1,0%	0,50%	0,50%
NL	3,0%	3,0%	3,0%	3,0%	3,0%	3,0%
AT	3,0%	3,0%	3,0%	3,0%	3,0%	3,0%
PT	3,0%	3,0%	3,0%	3,0%	3,0%	3,0%
RO				3,0%	3,0%	3,0%
SI	0,30%	0,30%	0,30%	1,50%	3,0%	3,0%
SK				2,0%	2,0%	2,0%
FI	3,0%	3,0%	1,0%	1,0%	1,0%	1,0%
SE	0,0%	3,0%	3,0%	3,0%	3,0%	3,0%

Table 3: Financial allocations amongst the schemes for the years 2015-2020 (in terms of percentages of Annex II)

MS	Natural Constraints in % from 2015 to 2020					20	Young Farmer in % from 2015 to 2020					Voluntary coupled support in % from 2015 to 2020						
	15	16	17	18	19	20	15	16	17	18	19	20	15	16	17	18	19	20
BE							1.9	1.7	1.7	1.9	1.9	1.9	16.7	16.7	16.7	16.8	16.8	16.5
BG							0.5	0.1	0.2	0.2	0.6	0.6	15.0	15.0	15.0	15.0	15.0	15.0
CZ							0.2	0.2	0.2	0.2	0.2	0.2	15.0	15.0	15.0	15.0	15.0	15.0
DK	0.3	0.3	0.3	0.3	0.3	0.3	2.0	0.6	0.5	0.6	0.8	0.8	2.8	2.8	2.9	2.9	2.9	2.7
DE							1.0	1.0	1.0	1.0	1.0	1.0						
EE							0.3	0.3	0.3	0.3	0.3	0.3	3.7	3.7	5.0	4.6	4.3	3.6
IE							2.0	2.0	2.0	2.0	2.0	2.0	0.2	0.2	0.2	0.2	0.2	0.2
EL							2.0	2.0	2.0	2.0	2.0	2.0	7.4	7.8	9.9	9.9	9.9	9.5
ES							2.0	2.0	2.0	2.0	2.0	2.0	12.1	12.1	12.0	12.0	12.0	12.0
FR							1.0	1.0	1.0	1.0	1.0	1.0	15.0	15.0	15.0	15.0	15.0	15.0
HR							2.0	2.0	2.0	2.0	2.0	2.0	15.0	15.0	15.0	15.0	15.0	15.0
IT							1.0	1.0	1.0	1.0	1.0	1.0	11.0	11.0	12.0	12.0	12.0	12.0
CY							1.0	0.7	0.8	1.0	1.0	1.0	7.9	8.0	8.0	8.0	8.0	8.0
LV							1.5	1.6	1.4	1.3	1.1	1.1	15.0	15.0	15.0	15.0	15.0	15.0
LT							1.8	1.3	1.3	1.3	1.3	1.3	15.0	15.0	15.0	15.0	15.0	15.0
LU							1.5	1.5	1.5	1.5	1.5	1.5	0.5	0.5	0.5	0.5	0.5	0.5
Huy							0.2	0.4	0.4	0.4	0.4	0.4	15.0	15.0	15.0	15.0	15.0	15.0
MT							0.4	0.4	0.4	0.4	0.4	0.4	57.2	57.2	57.2	57.2	57.2	64.0
NL							2.0	2.0	2.0	2.0	2.0	2.0	0.5	0.5	0.5	0.5	0.5	0.5
AT							2.0	2.0	2.0	2.0	2.0	2.0	2.1	2.1	2.1	2.1	2.1	2.1
PL							1.0	1.0	1.0	1.0	1.0	1.0	15.0	15.0	14.8	14.7	14.7	15.0
PT							2.0	2.0	2.0	2.0	2.0	2.0	20.8	20.5	20.2	19.9	19.6	19.6
RO							1.8	0.8	1.0	1.0	1.0	1.0	12.3	13.1	12.6	13.0	13.6	14.3
SI			1.6	1.6	1.6	1.6	1.0	1.5	1.5	1.5	1.5	1.5	15.0	15.0	13.0	13.0	13.0	13.0
SK							0.5	0.3	0.1	0.2	0.2	0.2	13.0	13.0	13.0	13.0	13.0	13.0
FI							1.0	1.0	1.0	1.0	1.0	1.0	20.0	19.6	19.6	19.6	19.6	19.6
SE							2.0	1.5	1.5	1.5	1.5	1.5	13.0	13.0	13.0	13.0	13.0	13.0
UK							1.6	1.6	0.5	0.5	0.5	0.5	1.7	1.7	1.7	1.7	1.7	1.5

MS							Basic Payment Scheme in % from 2015 to 2020					Single Area Payment Scheme in % from 2015 to 2020						
	15	16	17	18	19	20	15	16	17	18	19	20	15	16	17	18	19	20
BE	9.3	9.5	9.5	9.6	9.6	9.1	42.1	42.2	42.2	41.7	41.7	42.5						
BG	7.1	7.1	7.1	7.0	7.0	7.0							47.5	47.8	47.8	47.8	47.4	47.4
CZ													54.8	54.8	54.8	54.8	54.8	54.8
DK							64.9	66.2	66.2	66.1	65.9	66.1						
DE	7.0	7.0	7.0	7.0	7.0	7.0	62.0	62.0	62.0	62.0	62.0	62.0						
EE													66.0	66.0	64.7	65.1	65.4	66.0
IE							67.8	67.8	67.8	67.8	67.8	67.8						
EL							60.6	60.2	58.1	58.1	58.1	58.5		,				
ES							55.9	55.9	56.0	56.0	56.0	56.0						
FR	5.0	10.0	10.0	10.0	20.0	20.0	49.0	44.0	44.0	44.0	34.0	34.0						
HR	10.0	10.0	10.0	10.0	10.0	10.0	43.0	43.0	43.0	43.0	43.0	43.0						
IT							58.0	58.0	57.0	57.0	57.0	57.0						
CY													61.1	61.3	61.2	61.0	61.0	61.0
LV													53.5	53.4	53.6	53.7	53.9	53.9
LT	15.0	15.0	15.0	15.0	15.0	15.0							38.3	38.8	38.8	38.8	38.8	38.8
LU							68.0	68.0	68.0	68.0	68.0	68.0						
Huy										54.6			54.8	54.6	54.6		54.6	54.6
MT							12.4	12.4	12.4	12.4	12.4	5.6						
NL							67.5	67.5	67.5	67.5	67.5	67.5						
AT							65.9	65.9	65.9	65.9	65.9	65.9						
PL	8.3	8.3	8.5	8.6	8.6	8.3							45.7	45.7	45.7	45.7	45.7	45.7
PT			4.0	3.9	3.8	3.8	47.2	47.5	43.8	44.2	44.5	44.5						
RO	5.2	5.3	5.4	5.3	5.3	5.5							50.7	50.7	51.0	50.7	50.0	49.2
SI							54.0	53.5	53.9	53.9	53.9	53.9						
SK								İ					56.5	56.7	56.9	56.8	56.8	56.8
FI							49.0	49.4	49.4	49.4	49.4	49.4						
SE							55.0	55.5	55.5	55.5	55.5	55.5						
UK	0.5	1.0	1.5	2.0	2.5	2.7	66.2	65.8	66.3	65.8	65.3	65.3						

NB: Figures appear here rounded to one decimal (notifications include more decimals).

3.4. Reduction of payments' mechanism

The decisions Member States have taken regarding the application of the reduction of payments' mechanism are as follows (see also Table A.2 in Annex):

- In parallel with their decision to implement the redistributive payment, 6 Member States do not apply the reduction of payments' mechanism (BE (Wallonia only), DE, FR, HR LT and RO.
- In total, 22 MS apply the reduction of payments (with or without redistributive payment) as from CY2015. Besides, LT will introduce the reduction of payments from 2019 (whereas also maintaining the redistributive payment).
- 10 Member States have capped (i.e. reduced payments by 100% from a certain threshold) the amounts of the basic payments for CY 2018 (BE-Flanders, BG, IE, EL, IT, HU, AT, PL, UK (except UK-England)), PT at maximum amounts ranging from EUR 150 000 (BE-Flanders, IE, EL, AT, PL, UK-Northern Ireland) to EUR 600 000 (UK-Scotland). To be noted that LT applies capping from the year 2019 only by reducing the payment by 100% above EUR 150 000.
- 14 Member States (CZ, DK, EE, ES, CY, LV, LU,MT, NL, , SI SK, FI, SE, UK-England) opted for applying only the minimum reduction of 5% on amounts of basic payments above EUR 150 000.
- Also to be noted that 10 Member States will make use of the possibility to subtract the salaries actually paid by farmers before applying the reduction of payments' mechanism: BG, EE, EL, ES, IT, LV, LU, PT, AT and SI,
- Based on the notifications from Member States regarding their estimates, **the estimated product of the reduction of payments' mechanism for the 5 years 2015-2019 amounts to MEUR 553.7** (around EUR 110.7 million per year). As foreseen by the EU legislation, such amounts have been transferred to Rural Development¹⁹.

3.5. The <u>basic payment scheme</u>

Amongst the 18 Member States that will implement the BPS, **6 opt for the possibility offered under Article 23 of the basic act to regionalise the scheme**: DE (by Länder), EL (3 regions according to historical land uses: arable land, grassland, permanent crops), ES (50 regions based on historical land use and comarcas), FR (2 regions: Corsica and rest of France), FI (2 regions), UK (regional model applied within UK-Scotland and UK-England)²⁰.

In terms of <u>convergence</u> of the value of the payment entitlements 8 Member States have opted for a **form of flat-rate at national or regional level**: DE, FR-Corsica, MT and UK-England from 2015, NL, AT, FI, UK-Scotland and Wales by 2019, and SE in 2020.

Amongst those that will approximate the value of payment entitlements towards the average value in 2019 (so called "tunnel model"), 7 use the possibility to **limit the decrease in the value of the entitlements** in 2019 compared to their initial unit value **to 30%**²¹ (EL, ES, FR except Corsica, IT, PT, SI, BE).

3.6. The voluntary coupled support

Out of the 27 Member States that will implement the VCS:

• **9 Member States** have allocated **8% or less** to the scheme from 2015 (CY, DK, EE, EL, IE, LU, NL, AT, UK). This did not change following the reviews which were due by 01/08/2016 and 01/08/2018 for the periods 2017-2020 and 2019-2020 respectively.

Commission Delegated Regulation (EU) No 1378/2014 of 17 October 2014, O.J. L367 of 23.12.2014, p.16

²⁰ Scotland: 3 regions; England: 3 regions

²¹ As provided for in Article 25(7) of Regulation (EU) No 1307/2013

- 3 Member States have allocated more than 8%, but less than 13(+2)% (ES, IT, RO) from 2015. This did not change following the reviews which were due by 01/08/2016 and 01/08/2018 for the periods 2017-2020 and 2019-2020 respectively.
- 11 Member States allocated the maximum percentage of 13(+2)% (BG, CZ, FR, HR, HU, LT, LV, PL, SE, SK, SI). This did not change following the reviews which were due by 01/08/2016 and 01/08/2018 for the periods 2017-2020 and 2019-2020 respectively.
- **3 MS (BE, FI, PT)** needed to obtain **approval from the Commission** in view of their decision to allocate **more than 13%** (+ 2%) to the VCS. Their respective percentages did not change following the reviews which were due by 01/08/2016 and 01/08/2018 for the periods 2017-2020 and 2019-2020 respectively.
- 10 MS (BG, CZ, FR, HR, LV, LT, HU, PL, RO, SI) decided to use the +2% optional top up for protein crops from CY2015. Besides, EL started, whereas SI stopped to apply this possibility as from CY2017. SK decided to use this option as from CY2019.
- In Annex (Table A.3) you can find a table with the percentage of the national envelope allocated to the Implementation of VCS by Member States. Some MS can grant more than 13 (or 13+2)% to VCS upon approval by the Commission. MT uses the derogation allowing Member States to use EUR 3 million for VCS setting the percentage of its national envelope allocated to the scheme in 2018 at 57.2%. An overview of the sectors Member States have decided to support by implementing the VCS is also available in Annex (Table A.3). The total amount Member States are planning to spend between **EUR 4.1-4,22 billion** per year (which shows smaller fluctuation between the years, in particular in light of the successive reviews). This amount is distributed among some **260 measures** (which number also showed smaller changes during the successive reviews).
- The most support sectors are the three animal-related sectors, with more than 70% of all VCS money earmarked (beef and veal with some 40%, dairy products with around 20%, and sheep and goat meat with some 12%). Besides, MS decided to grant more substantial amounts to protein crops (some 10%), fruit and vegetables (some 5%), and sugar beet (some 4%).22 The remaining supported sectors in order of percentage are cereals, olive oil, rice, grain legumes, starch potato, nuts, seeds, hops, hemp, oilseeds, silkworms, flax.
- From the potentially eligible sectors or productions, no MS decided to grant support to cane & chicory, short rotation coppice and dried fodder.

These percentages also include regional measures implemented in IT (olive oil, soya, protein crops, grain legumes, and durum wheat), EL(Corinthian currant), FR (cereals), CY (Citrus plantation), PL (hops) and the UK (beef and veal and sheep and goat meat), SI (dairy products).

3.7. The redistributive payment

As regards the implementation of the **redistributive payment**, it should be noted that no Member State opted for the possibility to regionalise the scheme. On the other hand, **3 Member States opted for the possibility to establish a graduation in the amount of aid**: DE (higher amount for the 1st to the 30th ha compared to the next 16 ha), PL (no payment for the first 3 ha), RO (lower amount for the first 5 ha). More detailed information about the redistributive payments is summarised in the following table:

Table 4: Redistributive payment

MS	Units supp	orted unde paym	r the redistributive ent	estimated u	ributive			
				payme				
				(provisional data based on				
BE-Wallonia	The first	30	entitlements activated	notificati 133	EUR			
BG	The first	30	eligible hectares declared	77	EUR			
HR	The first	20	entitlements activated	34	EUR			
FR	The first	52	entitlements activated	25	EUR			
DE	The tranche of the first	30	entitlements activated	50	EUR			
DE	The following tranche of	30.01-46	entitlements activated	30	EUR			
LT	The first	30	eligible hectares declared	50	EUR			
PL	The tranche of the first	3	eligible hectares declared	0	EUR			
PL	The following tranche of	3.01-30	eligible hectares declared	41	EUR			
DO.	The tranche of the first	5	eligible hectares declared	5	EUR			
RO	The following tranche of	5.01-30 eligible hectares declared		45	EUR			
UK-Wales	The first	54	entitlements activated	51.02	EUR			
PT	The first	5	entitlements activated	50	EUR			

Besides, it is worth mentioning that BG, DE and LT already implemented the redistributive payment in 2014 pursuant to the so-called Transitional Regulation (Regulation 1310/2013 amending among others Regulation 73/2009).

3.8. The young farmer payment

The Young Farmer Payment (YFP) is a compulsory one for Member States targeting farmers of no more than 40 years of age who are setting up for the first time an agricultural holding as head of the holding, or who have already set up such a holding during the five years preceding the first application for the scheme.

The method for calculating the YFP, the maximum limit of payment entitlements or the number of hectares, and any additional eligibility criteria for the skills and/or training of applicants (in case Member States have decided to use this option) had to be notified by 31 January. The ceiling for the YFP is 2% of the direct payments envelope. Member States had to notify their initial decisions on estimated financial needs for YFP before 1 august 2014 (revision possible before 1 August of each year preceding the year of implementation).

If the amount needed in a Member State exceeds the percentage notified, then Member States have to apply a linear reduction to all basic payments and/or use their national or regional reserves to cover this shortage up to the 2% limit, that cannot be exceeded.

- 8 Member States notified the maximum 2% as estimated financial needs for the YFP for 2018 (CZ,IE, EL, ES, HR, NL, AT, PT), 13 Member States notified between 1 and 2% (BE, DE, FR, IT, LV, LT, LU, PL, RO, SI, FI, SE, UK), and 7 Member States notified less than 1% (BG, DK, EE, CY, HU, MT, SK). After the August 2018 revision, the estimated allocations for YFP account for 1.2% of total DP in 2018 and 2019. According to the August 2018 revision, the estimated allocations for the scheme for CY 2019 and CY 2020 remain unchanged for most of MS.
- With regard to the **method for calculating** the YFP, 14 Member States and 3 regions opted for 25%-50%²³ of the average DP per ha (BE-F, BE-W, DK, IE, FR, CY, LT, LV, HU, NL, AT, PL, SI, SK, FI, SE, UK-Northern Ireland), 1 Member State opted for a lump-sum payment (LU) and the remaining 11 Member States and 3 regions chose to calculate it as 25% level based on basic payment (BPS flat-rate in DE, HR, PT, UK-Wales, SAPS rate in BG, CZ, EE, RO, or average value of entitlements held in EL, ES, IT, MT UK-England and UK-Scotland).
- 15 MS and 5 regions place the **limit** of payment entitlements or number of hectares at the maximum allowed of 90 PE/ha (BE-W, BE-F, CZ, DE, DK, ES, IT, CY, LT, LV, HU, MT, NL, PT, SI, FI, SE, UK-England, UK-Scotland, UK-Northern Ireland), while 2 MS and 1 region chose to place it at the minimum allowed of 25 PE/ha (EL, HR and UK-Wales); the rest placed the limit between 25 and 90.
- The majority of countries chose not to implement **additional eligibility criteria** with regard to appropriate skills and training: 9 Member States and 3 regions added such criteria (BE-F, BE-W, BG, IE, ES, FR, HR, LU, AT, PT, SK and UK-Northern Ireland). Of these, BE-W, ES, FR, LU, PT and SK implement both the criteria related to skills and the criteria related to training, mostly as alternatives. In addition, IE, ES, HR, LU, SK and UK-NI apply the additional eligibility criteria to all young farmers in control over a legal person applying for YFP.

3.9. The **small farmers scheme**

From the **15 Member States** that implement the **SFS**, **9** have opted for **simply granting the amount due every year** on the basis of the standard system BG, DE, EE, EL, HR, MT, AT, PL and RO. BG in addition rounds up lower amounts to EUR 500.

- **4 Member States** have opted for the possibility to grant the **amount of aid due to each participant for 2015**: ES, IT, HU and SI. **3 Member States** (IT, HU, SI) however adjust the payments in line with the external convergence, as foreseen by the Regulation. HU in addition rounds up lower amounts to EUR 500.
- **2 Member States** will grant the SFS in the form of **a lump-sum equal for all participants**: LV and PT (respectively EUR 500 and EUR 600^{24})).

²³ Omnibus Regulation (Regulation (EU)2017/2393) enabled Member States to increase the multiplier used in the YFP calculation methods, defined under Article 20(6) to (8) and (10) of Regulation (EU) No 1307/2013, from 25% up to 50%, consequently, increase the YFP per farm.

²⁴ In 2015 the lump-sum applied to small farmers in PT was EUR 500, since 2017 a higher lump-sum is applied as a result of a review of PT policy decision.

3.10. The minimum requirements and the active farmer clause

Concerning the **minimum requirements to be eligible for DP**, Member States have decided to put the threshold amount between \in 100 and \in 500 (below which no payment is made). As far as the area threshold is concerned, it is ranging from 0.3 ha (CY and MT) to 5 ha (UK/EN):

Table 5: Minimum requirements

MS/region	Point a (amount threshold) - EUR	Point b (area threshold) – ha	Farmers implementing animal related VCS, with less than area threshold
BE/FL	€ 400		
BE/W	€ 100		
BG		0.5	€ 100
CZ		1	
DK		2	€ 300
DE		1	
EE		1	€ 100
IE	€ 100		
EL	€ 250		
ES	€ 300		
FR	€ 200		
HR		1	€ 100
IT	€ 300		
CY		0.3	€ 100
LV		1	€ 100
LT		1	€ 100
LU	€ 100		
HU		1	€ 100
MT		0.3	€ 100
NL	€ 500		
AT		1.5	€ 150
PL		1	€ 200
PT		0.5	€ 100
RO		1	€ 100
SI		1	€ 100
SK		1	€ 100
FI	€ 200		
SE		4	€ 100
UK/EN		5	
UK/NI		3	
UK/SC		3	€ 100
UK/W		5	

As regards the implementation of the **active farmer clause**, the decisions of Member States are shown in Table A.5 of the Annex.

20 MS/Regions decides to discontinue the application of Art.9(2), the so-called 'negative list' as from CY 2018, and 2 MS as from CY 2019.

In respect of the implementation of the negative list:

• 4 Member States (BG, EE, MT, RO) decided to add activities or businesses **to the negative list** (full list of entities added to the negative list is available in Table A.5bis).

- To allow entities on the list to **prove that their agricultural activities are not insignificant** (Article 9.2.b of the basic act), 7 Member States will offer the evidence proposed in the delegated act²⁵, namely that more than one third of total income is obtained from agricultural activities. Finland will use a lower threshold (5%) and 3 Member States will use an alternative criteria.
- To allow entities on the list to **prove that their principal business or company objects consist of exercising an agricultural activity** (Article 9.2.c of the basic act), 3 Member States will use the official business register or equivalent register(s), 2 will use equivalent evidence, 4 will use an alternative criteria, and 1 Member States decided to combine the use of register(s) and alternative criteria.

Four Member States (EL, IT, NL and RO) will make use of Article 9(3) of the basic act to **further exclude natural or legal persons** whose agricultural activity form only an insignificant part of their overall economic activity (Article 9.3.a) or whose principal activity or company objects does not consist of exercising an agricultural activity (Article 9.3.b) or whose who are not registered for their agricultural activity in the National fiscal or social security register(Article 9(3a).

Concerning the **threshold of direct payments under which the farmer is exempted from the application of the active farmer clause**²⁶, one Member State decided to set it at 0 (BE-Flanders), while most of them decided to use the maximum threshold of EUR 5 000 (9 Member States). Italy decided to use a different threshold for mountain areas (EUR 5 000) and outside the mountain areas (EUR 1 250).

3.11. Definitions and Eligibility

Eight Member States communicated that in their territory they have identified Areas naturally kept in a state suitable for grazing or cultivation on which a minimum activity has to be carried out according to Article 4(1)(c)(iii) of R 1307/2013.

Member S	States havi	ng notified	to have ar	eas natura	lly kept					
BE FL	BE FL CY FR DE IT RO SK UK (SC+W)									

Nine Member States (DE, EL, ES, FR, IT, CY, PT, SE and UK) decided to extend the definition of permanent grassland to land which can be grazed and which forms part of established local practices (ELP) where grasses and other herbaceous forage are traditionally not predominant in grazing areas. The justification of the established local practices is based both on the traditional character of livestock grazing, and on the importance for the conservation of habitats and biotopes covered by Directives 92/43/EEC and 2009/147/EC.

							in case of R. 639/20	
DE	EL	ES	FR	IT	CY	PT	SE	UK
a+b	a+b	a+b	a	а	а	а	a+b	а

The Omnibus Regulation (Regulation (EU)2017/2393) introduced the possibility of applying new criteria to define "Permanent Grassland".

The decision had to be notified by 31 March 2018. 22 MS/Regions decided to review these definitions as follows:

Article 13(1) of Commission Regulation (EU) No 639/2014, O.J. L 181, 20.06.2014, p. 1

The exemption does not apply where he has mainly areas naturally kept in a state suitable for grazing and cultivation and does not carry out on those areas the minimum activity defined by Member States – see Article 9(1) of Regulation (EU) No 1307/2013.

			· · · · · · · · · · · · · · · · · · ·		sions taken by Mem		
x: no modifications	MS	grassland is not considered "permanent grassland" if ploughed within a period of five years	PG includes shrubs and/or trees which produce animal feed	apply the decisio n to part of the territory	PG includes land which can be grazed where grasses and other herbaceous forage are not predominant or are absent in grazing areas	apply the decision to part of the territory	Amnesty clause: Land laying fallow remains Arable land if accepted as such prior to 1 January 2018
×	AT						
×	BE-FL						
	BE-W						√
	BG	√					√
	HR	✓					√
	CY	✓					✓
	CZ	•					✓
×	DK						
×	EE						
×	FI						
	FR			Whole	√	Département 01 04 05 06 07 09 11 12 13 15 19 2A 2B 23 24 26 30 31 32 34 38 42 43 46 47 48 63 64 65 66 69 73 74 81 82 83 84 87.	
	DE	✓					✓
	EL	✓	✓	Whole	✓	Whole	✓
×	HU						
×	IE						
	IT	\checkmark					\checkmark
×	LV						
	LT	✓					✓
	LU						✓
	MT						✓
×	NL						
	PL						✓
	PT		✓	Whole			✓
	RO						✓
	SK	✓					
	SI						✓
	ES	✓	✓	Whole	✓	Whole	✓
	SE						✓
	UK-En				✓	as PG-ELP	✓
	UK-Ni				✓	as PG-ELP	✓
	UK-Sc				✓	Whole	✓
×	UK-W						

4. MAIN RESULTS PART II: THE GREENING COMPONENT OF DIRECT PAYMENTS (LAST UPDATE DECEMBER 2018) 27

4.1. Method for granting the payment

As a general rule, the greening payment is to be granted as a flat-rate payment per eligible hectare declared under the SAPS or per entitlement activated under the BPS. However, all but two (LU and UK-Scotland) Member States [that will not grant the BPS in the form of a flat rate payment at regional or national level] have decided to apply the derogation to grant the greening payment as a percentage of the value of the entitlements activated.

Also to be noted that FI, UK-England and UK-Scotland will differentiate the greening payment granted as a flat rate amongst the regions established for the purpose of the BPS.

4.2. Equivalence

Eight Member States opted to offer their farmers the possibility to meet (some of) their greening obligations through equivalent practices between years 2014 and 2018. Four of them through agri-environment and climate measures (IE, IT-Marche, AT and PL) and four under certification schemes (FR, NL, PT and UK-Scotland). Four Member States chose equivalence to crop diversification, three to EFA, and one to permanent grassland obligation. The positive assessment by the Commission of these practices for year 2018 finalised end January 2018 (see Table A.7 in the Annex).

4.3. Crop diversification

Member States choices of the **period for the control of the respect of the crop diversification obligation** are listed in table A.8 of the Annex. Besides Member States that decide on all relevant aspects of greening at sub-national level i.e., BE and UK, two Member States (ES, SE) also decided to differentiate the period at sub-national level. Others set one period for the whole country. The length of the period differs among Member States, from less than 2 months (AT, DE) to some 7 months (BE-Wallonia and ES-Catalonia). Most Member States opted for around 2 to 3 months.

For the 2018 claim year, because of exceptional weather (heavy rainfalls/floods, exceptional snowfalls), eight Member States (DK, EE, LV, LT, IE, PL, FI, UK) were granted an option to provide - subject to conditions - (differentiated) **derogations to crop diversification** rules to farmers in affected areas. In addition, to tackle the impact of a severe drought in 2018 on the availability of fodder for livestock, 10 Member States (BE, DK, EE, FR, LV, LT, PT, PL, SE, FI) were granted an option to derogate from the 'no-production' requirement on land lying fallow in areas affected. Table A.16 in the Annex summarised the conditions of each derogation and Member States' choices on the application of these derogations.

4.4. Ecological Focus Area (EFA)

Member States decisions on EFA are detailed in Tables A.6 and A.9-A.12 in Annex.

Only two Member States (NL and PL) allow for collective implementation of EFA obligations. No Member State decided to apply regional level implementation.

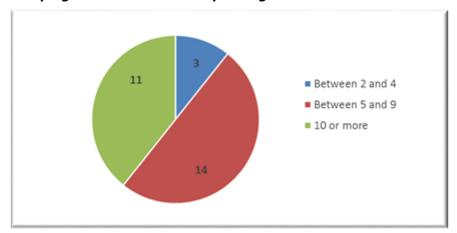
Four (EE, FI, LV, SE) out of the five Member States which met the criteria apply "the forest exemption" as regards EFA.

The **choice of EFA types** ²⁸ that farmers may use to fulfil their EFA obligation varies between Member States: from 8 to 18 EFA types per Member State. A group of three Member States offers a limited selection of elements (2-4): MT, SI and FI. In contrast, another group of 11 MS offers an extensive list of elements (10 or more): BE, CZ, DE, FR, HR, IT, LU, HU, AT, PL and RO. 14 Member States opted for an intermediate list: DK, EE, EL, CY, LV, LT, NL, AT, PT, SE and UK (see Graph 2).

²⁷ UK and BE sent notifications on regional basis; unless otherwise indicated in this chapter UK and BE are counted if at least one region made a given choice.

²⁸ Based on the modified menu of EFA types following changes to the legislation in 2017 and 2018

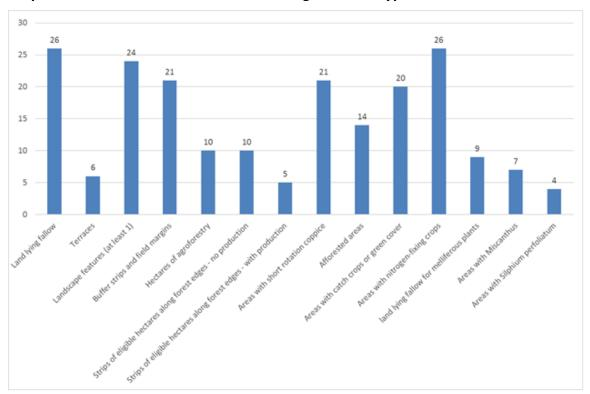
Graph 2: Grouping of Member States depending on the number of activated EFAs



Among the chosen EFA elements, the most dominant is the nitrogen-fixing crops (all MS except DK and IE) and land lying fallow (all except NL, RO) (see Graph 3).

The application of **conversion factors** is also uneven among Member States. Some apply them widely (BE, BG, HR, FR, IE, LU, LT, PL, RO, UK) while others take actual dimensions into account for many or all EFA elements (CZ, EE, DE, HU, IT, SK). However, the application of **weighting factors** appears to be widespread, with a few exceptions (e.g., EE does not use them).

Graph 3: Number of Member States selecting each EFA type



In terms of EFA detailed choices:

- For **land lying fallow** and **land lying fallow for melliferous plants**²⁹, Member States had to establish a 'retention period' not shorter than 6 months. For the former, most Member States opted for 6-7 months minimum and, usually, a longer period for the latter (see table A.10 in the Annex).
- For 2018, to tackle the impact of the drought on the availability of fodder for livestock, 10 Member States (BE, DK, EE, FR, LV, LT, PT, PL, SE, FI) were granted an option to

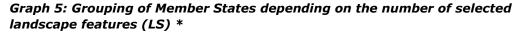
²⁹ Added by Regulation (Eu) 2017/2393

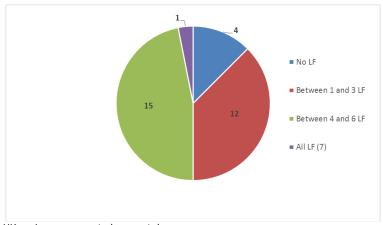
derogate from the 'no-production' requirement on land lying fallow in areas affected. Table A.16 in the Annex summarised the conditions and Member States' choices on the application of this derogation.

• As regards **landscape features**, 24 Member States activated at least one landscape feature (see Graph 4, Graph 5 and table A.10bis in the Annex). The most popular was the EFA type of 'hedges, wooded strips or trees in line'. Member States could choose landscape features defined in Article 45 of Delegated Regulation 639/2014 and/or those defined under their national cross-compliance rules. Five countries (BG, CY, LT, NL, UK-WA) decided to apply only the Article 45 definition while nine countries (BE-FL, CZ, DK, EE, LU, AT, PT, SK, FI) only the cross-compliance definition. The remaining countries allow a mix of features defined under Article 45 and under cross-compliance. GAEC 7 was the main choice for countries, which opted for cross-compliance on their own or in addition to those defined in Article 45 (see table A.11 in the Annex).

19 20 18 18 15 16 14 14 13 12 10 8 6 4 2 0 Ponds Isolated trees Field copses Ditches Traditional Other Hedges, wooded including stone walls landscape strips or trees, bushes features trees in line or stones

Graph 4: Number of Member States selecting a particular landscape feature (LF)





Note: \ast BE and UK regions are counted separately

- Countries that activated short rotation coppice (SRC) chose between 1 to 10 species, most popular being willow (Salix) (19 MS), poplar (Populus) (16), alder (Alnus) (13), ash (Fraxinus) (11) and birch (Betula) (10). Almost all Member States specified which inputs (either mineral fertilisers and/or plant production products) should be banned or be subject to restrictions.
- Approaches to the categorisation of crop mixtures required under the catch crop EFA also differs depending on Member States. The indicated 8 week period during which the catch crop have to maintained falls usually within August and December, however some Member States notified a period longer than 8 weeks and/or one stretching into year N+1. Some differentiated the timing depending on the type of catch crop. In a few countries, the calculation of the period starts from the moment of sowing and subject to farmers' declaration. The approach to establishing the list of crops differs, ranging from

setting broadly families of crops to detailed listing of species. Some countries developed different technical criteria on the way the mixed crops are to be established (e.g. percentages of crop in the mixture, choice from specified crop categories).

- For 2018, to tackle the impact of the drought on the availability of fodder for livestock and address the risk of late sowing of winter crops, 11 Member States (BE, DE, DK, FR, LV, LT, IE, NL, PL, SE, UK) were granted an option to **derogate** from some conditions attached to catch crop/green cover EFA. Table A.16 in the Annex summarised the conditions and Member States' choices of derogations.
- Countries opting for nitrogen-fixing crops (NFC) chose between 5 and 19 crops the
 most popular being: clover (Trifolium) (23, faba bean (Vicia faba) (22), alfalfa
 (Medicago) (22), pea (Pisum spp) (21) and lupin (Lupinus) (19). The majority elaborated
 on biodiversity criteria underlying their choice of NFC, while the arguments given by few
 Member States were short and generic. Some countries specified production methods,
 including on how the requirement of predominance of nitrogen-fixing crop in case of
 mixtures with other crops is to be ensured.

4.5. Permanent grassland

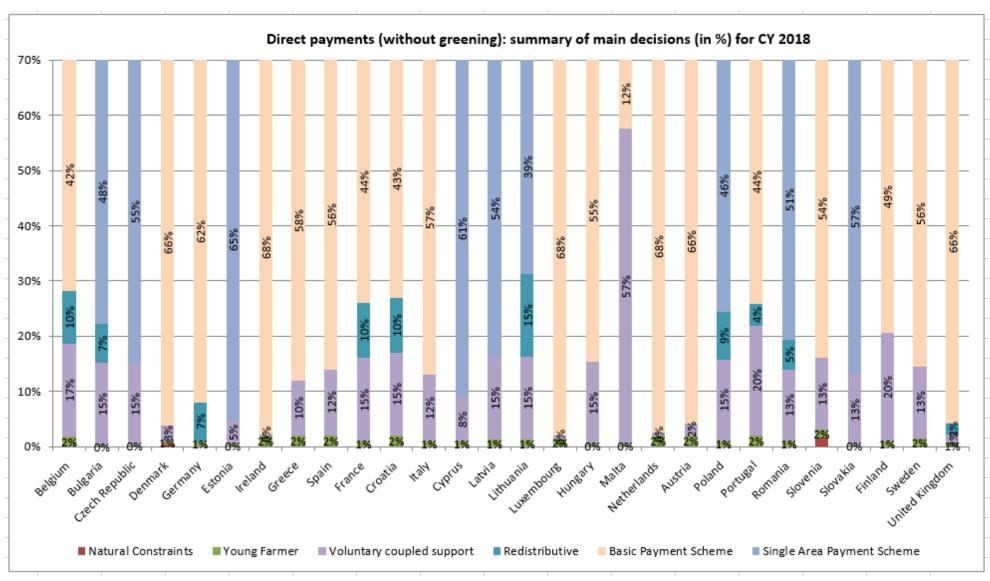
 Almost all Member States decided to manage the ratio of permanent grassland at national level. Only four MS opted for the calculation of the ratio at the regional level (BE, FR, DE, UK). MT reported having no permanent grassland in the period 2007-2013.

By mid-December Member States notify their choices concerning the environmentally sensitive permanent grassland (ESPG). These are detailed in Table A.15.

- The approaches to the designation of ESPG in Natura 2000 areas differ among Member States. Eight Member States designated all the grassland in Natura 2000, eight Member States between 50% and 100%, while 11 Member States designated less than half of the grassland.
- 4 Member States decided to designate ESPG outside Natura 2000 areas (CZ, LV, LU, UK-WA).

Annexes

Graph A.1: Distribution of funds amongst the DP schemes - Claim year 2018



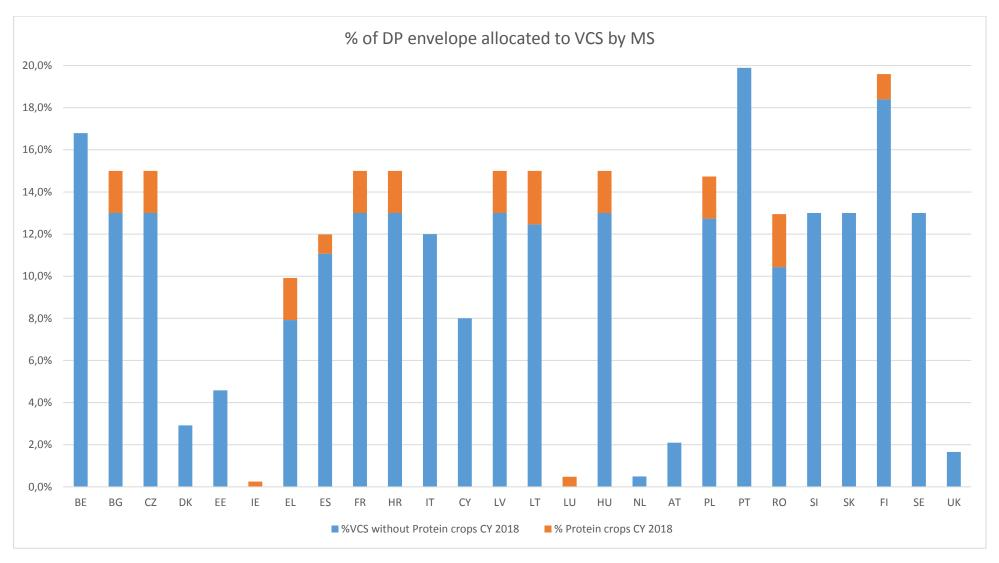
NB: The percentages reflected here are before overbooking of the BPS ceiling as provided for in Article 22(2) of Regulation (EU) No 1307/2013.

Table A.2: Reduction of payments as from 2018

		BE/F	BG	CZ	DK	EE	ΙE	EL	ES	ΙΤ	CY	LV	LU	HU	MT	NL	AT	PL	PT	SI	SK	FI	SE	UK/E	UK/NI	UK/S	UK/W
€150.000	5,00%		V	V	V	V			V		V	V	1	V	V	V			√	V	V	\checkmark	V	V		√	
€150.000	15,00%																										√
€150.000	50,00%									1																	
€150.000	100,00%	√					1	√									V	V							V		
€176.000	100,00%													V													
€200.000	30,00%																										V
€250.000	55,00%																										V
€300.000	100,00%		√																√								V
€500.000	100,00%									1																	
€600.000	100,00%																									√	
Subtraction	n of salaries		√			√		√	√	1		1	√				√		√	√							

Table A.3: Voluntary coupled support – from Claim year 2018 - Sectors supported

Sectors	BE/F	BE/W	BG	CZ	DK	EE	IE	EL	ES	FR	HR	Ħ	CΛ	Ľ	5	2	НП	TM	Į.	АТ	PL	ы	RO	SI	SK	FI	SE	UK
Beef and veal	√	√	√	√	√			√	√	√	√	√		√	√		√	√	√	√	√	√	√	√	√	√	√	√
Cereals								√		√		√		√	√									√		√		
Flax																					√							
Fruit and vegetables			√	√		√		√	√	√	√	√	√	√	√		√	√			√	√	√	√	√	√		
Grain legumes									√														√					
Hemp										√											√		√					
Hops				√						√											\checkmark		√		√			
Milk and milk products		√	√	√		√			\checkmark	√	\checkmark	√	√	√	√		√	\checkmark			√	√	√	√	√	√		
Nuts								√	√																			
Oilseeds														\checkmark														
Olive oil												\checkmark																
Protein crops			√	√			√	√	\checkmark	√	\checkmark	√		√	√	√	√				√		√			√		
Rice								\checkmark	√	√		\checkmark					√					√	√					
Seeds								\checkmark		√				\checkmark	√													
Sheepmeat and goatmeat		√	√	√				√	√	√	√	√	√	√	√		√	√	√	√	√	√	√		√	√		√
Silkworms								\checkmark															√					
Starch potato				√						√				√							\checkmark					\checkmark		
Sugar beet				\checkmark				\checkmark	\checkmark		\checkmark	\checkmark			\checkmark						\checkmark		√		\checkmark	\checkmark		
Cane & Chicory																												
Short rotation coppice																												
Dried fodder																												



MT will use the derogation allowing Member States to use EUR 3 million for VCS setting the percentage of its national envelope allocated to the scheme in 2018 at 57.2%

Table A.4: Small farmers scheme (SFS) from 2018

		Financing		Method used to set the	amount of payme	ent			
		of the SFS is limited	Amount due	each year	Am	ount due in 201	 5		
MS	Automatic inclusion	to 10 % of Annex II of Regulation 1307/2013	Rounding up to EUR 500	No rounding up	With adjustments due to external convergence	No adjustments due to external convergence	Rounding up to EUR 500	Lump- sum	(Maximum) amount
Bulgaria		х	X						€1 250
Germany				х					€1 250
Estonia				х					€1 250
Greece	х			х					€1 250
Spain	х	Х				х			€1 250
Croatia	х			X					€ 657
Italy	х	х			х				€1 250
Latvia		х						Х	€ 500
Hungary		Х			х		х		€1 250
Malta	х			х					€1 250
Austria	х			х					€1 250
Poland	х			х					€1 250
Portugal	х	Х						Х	€ 600
Romania	х			х					€1 250
Slovenia		Х			х				€1 050

Table A.5: Active farmer clause: overview

	Number of MS/region concerned	MS
Decision to discontinue applying Art. 9(2), i.e. decision to stop applying the negative list from CY2018: application of Art. 9(8)	20	AT, CY, CZ, DK, FR, DE, EL, HU, IT, LV, LT, LU, NL, PL, PT, SK, SE, UK-SC, UK-EN, UK-NI.
Decision to continue applying Art. 9(2) *discontinued from 2019	11	BE, BG, HR, EE*, ES, IE, FI*, MT, RO, SI, UK-W.
Additions to the negative list	4	BG, EE, MT, RO.
Article 9.2.b "agricultural activities are not insigni	ficant"	l .
Agricultural income > 1/3 total income	7	BG, HR, MT, RO, SI, BE, EE.
Agricultural income > [%] total income, with [%]<1/3	1	FI (5%)
Alternative criteria	3	ES, UK-W, IE.
Article 9.2.c "principal business or company object agricultural activity"	ts consist o	f exercising an
Official business register or equivalent register	3	HR, SI, FI.
Equivalent evidence	2	BG, ES.
Alternative criteria	4	MT, UK-W, BE, IE.
Combination of the use of register(s) and alternative criteria	1	EE
Article 9.3	_	-
Of which implementation of 9.3.a (exclusion of claimants whose agricultural activities form only an insignificant part of their economic activity)	2	EL, NL
Of which implementation of 9.3.b (exclusion of claimants whose principal activity or company objects is not the exercise of an agricultural activity)	1	NL
Of which implementation of 9(3a) (exclusion of claimants who are not registered for their agricultural activity in the National fiscal or social security register)	2	IT, RO
Exemption threshold under Article 9.4 (level of dir farmer is exempted from the application of Article		
The second of Article	I and All	
Threshold = EUR 5.000	9	DK, EE, HR, IT (in mountains areas), RO, SI, UK, EL, FI.
Other thresholds	5	BE-FL (0), BE-WA (350), BG (3000), ES (1250), IT (1250 outside mountain areas), MT (250)

Table A.5 bis: Active farmer clause - List of entities added to the negative list

Member State	Businesses/activities added to the negative list pursuant to Article 9.2 of Regulation (EU) No 1307/2013
BG	 Governmental and municipal administrations and divisions of those.
EE	 Forest management
MT	 Governmental entities
RO	 Building companies National Forest - RNP Private forest managers Prisons Communes, towns, municipalities, counties

Table A.6: Member States' main greening choices (For EFA choices see table A.7)

MS or region	Activation of equivalent practices	Permanent grassland Ratio and obligation level (national OR regional)	Activation of EFA regional / collective approach	Activation of EFA forest exemption					
AT	Only RDP	national	No	No					
BE	No	regional	No	No					
BG	No	national	No	No					
HR	No	national	No	No					
CY	No	national	No	No					
CZ	No	national	No	No					
DK	No	national	No	No					
EE	No	national	No	Yes					
FI	No	national	No	Yes					
FR	Only Certification Scheme	regional	No	No					
DE	No	regional	No	No					
EL	No	national	No	No					
HU	No	national	No	No					
IE	Only RDP	national	No	No					
IT	Only RDP (Marche)	national	No	No					
LV	No	national	No	Yes					
LI	No	national	No	No					
LU	No	national	No	No					
MT	No	N/A	No	No					
NL	Only Certification Schemes	national	Only collective implementation	No					
PL	Only RDP	national	Only collective implementation	No					
PT	Only Certification Scheme	national	No	No					
RO	No	national	No	No					
SK	No	national	No	No					
SI	No	national	No	No					
ES	No	national	No	No					
SE	No	national	No	Yes					
UK	Only Certification Scheme (Scotland)	No	No						

Table A.7: Member States' equivalence choices

MS / region	Standard greening practice	Equivalent practice - N as per Annex IX to Regulation 1307/2013	RDP or certification scheme based equivalence	1 st year of application
AT	EFA	III (1) Ecological set –aside	RDP	2015
FR	CD	I (3) Winter soil cover	Certification scheme (single-crop maize farming)	2015
IE	CD	I (4) Catch crops	RDP	2015
IT- Marche	EFA	III (3) Management of uncultivated buffer strips and field margins	RDP	2016
NL (1)	EFA	III (3) Management of uncultivated buffer strips and field margins III (4) Borders, in-field strips and patches III (5) Management of landscape features III (7) Production on arable land with no use of fertilizers	Certification scheme ('Akkerbouw-strokenpakket, incl Vogelakker)	2015
NL (2)	EFA	III (3) Management of uncultivated buffer strips and field margins III (7) Production on arable land with no use of fertilizers	Certification scheme ('Skylark foundation')	2015
NL (4)	EFA	III (7) Production on arable land with no use of fertilizers	Certification scheme ('Vezelhennep') (hemp)	2016
PL	CD	I. (2)/(3) Crop diversification: min. 4 crops, main not more than 75%	RDP	2015
PT	CD	I (3) Winter soil cover	Certification scheme (tomato and maize growers)	2016
UK-SC	PG	II (1) Management of meadows or pastures	Certification scheme (mandatory use of the scheme)	2016

Table A.8: Crop diversification: Member States' choices for the crop diversification period

MS/region	start date	end date
BE-FL	15/05	31/08
BE-WA	01/03	30/09
BG	15/05	15/07
CZ	01/06	31/08
DK	15/05	25/07
DE	01/06	15/07
EE	15/06	15/08
FR	15/06	15/09
IE	16/05	15/07
EL	01/06	31/10
ES / Galicia	15/01	15/04
ES / Asturias	01/01	15/05
ES / Cantabria	01/03	31/07
ES / Cataluña	01/03	30/09
ES / Other regions	01/05	31/07
HR	15/05	15/08
IT	01/04	09/06
CY	15/03	15/06
LV	15/06	31/08
LT	01/06	31/07
LU	15/05	31/07
HU	01/05	30/09
MT	01/02	31/03
NL	15/05	15/07
AT	15/05	15/06
PL	15/05	15/07
PT	01/05	31/07
RO	01/05	30/09
SI	07/05	31/07
SK	15/05	15/09
FI	30/06	31/08
SE / north of 62 parallel	01/06	31/07
SE / south of 62 parallel	01/05	30/06
UK-EN	01/05	30/06
UK-NI	01/06	31/07
UK-SC	01/05	30/06
UK-WA	01/05	15/07

Table A.9: Member States' choices on elements qualifying for Ecological Focus Area (EFA) (See explanation on the next page)

MS / region	a. Land lying fallow	b. Terraces	С	w	c. Landscape features	d. Buffer strips and field margins	С	w	e.Hectars of agro/forestry	f. Strips eligible hect. along forest edges / NO PRODUCTION	С	w	f. Strips eligible hect. along forest edges / WITH PRODUCTION	С	w	g.Areas with short rotatiio copice	h. Afforested areas	i.Areas with catch crops or green cover	j.Areas with nitrogen fixing crops	m. Land lying fallow with melliferous plants	С	w	k. Areas with Miscanthus	I. Areas with Silphium perfoliatum	EFA per MS/ region
BE/FL	Yes	No	/	/	4	Yes	n.a.	1.5	Yes	Yes	6	1.5	Yes	6	0.3	Yes	Yes	Yes	Yes	No	/	/	No	No	13
BE/WA	Yes	No	/	/	5	Yes	n.a.	1.5	No	No	/	/	No	/	/	Yes	No	Yes	Yes	No	/	/	Yes	No	11
BG	Yes	No	/	/	2	Yes	6	1.5	No	Yes	6	1.5	No	/	/	Yes	No	Yes	Yes	No	/	/	No	No	8
cz	Yes	Yes	n.a.	n.a.	5	Yes	n.a.	1.5	No	No	/	/	No	/	/	Yes	Yes	Yes	Yes	No	/	/	No	No	12
DK	Yes	No	/	/	2	Yes	n.a.	1.5	No	No	/	/	No	/	/	Yes	No	Yes	No	Yes	n.a.	1.5	No	No	7
DE	Yes	Yes	2	1	6	Yes	n.a.	1.5	Yes	Yes	n.a.	1.5	No	/	/	Yes	Yes	Yes	Yes	Yes	n.a.	1.5	Yes	Yes	18
EE	Yes	No	/	/	4	No	/	/	No	No	/	/	No	/	/	Yes	No	No	Yes	No	/	/	No	No	7
IE	Yes	No	/	/	3	Yes	6	1.5	No	No	/	/	No	/	/	Yes	Yes	Yes	No	No	/	/	No	No	8
EL	Yes	No	/	/	3	Yes	6	1.5	No	No	/	/	No	/	/	No	No	No	Yes	No	/	/	No	No	6
ES	Yes	No	/	/		No	/	/	Yes	No	/	/	No	/	/	No	Yes	No	Yes	Yes	n.a.	1.5	Yes	Yes	7
FR	Yes	No	/	/	6	Yes	6	1.5	Yes	Yes	6	1.5	Yes	6	0.3	Yes	Yes	Yes	Yes	Yes	n.a.	1.5	Yes	No	17
HR	Yes	No	/	/	6	Yes	6	1.5	No	Yes	6	1.5	No			Yes	No	Yes	Yes	No	/	/	No	No	12
IT	Yes	Yes	n.a.	n.a.	7	Yes	n.a.	1.5	Yes	Yes	n.a.	1.5	Yes	n.a.	0.3	Yes	Yes	No	Yes	Yes	n.a.	1.5	No	No	17
CY	Yes	No	/	/	1	Yes	6	1.5	Yes	No	/	/	No	/	/	No	Yes	No	Yes	No	/	/	No	No	6
LV	Yes	No	/	/	5	Yes	6	1.5	No	No	/	/	No	/	/	No	No	Yes	Yes	No	/	/	No	No	9
LT	Yes	No	/	/	3	Yes	6	1.5	No	No	/	/	No	/	/	Yes	No	Yes	Yes	No	/	/	No	No	8
LU	Yes	No	/	/	4	Yes	6	1.5	Yes	Yes	6	1.5	No	/	/	Yes	Yes	Yes	Yes	Yes	n.a.	1.5	Yes	Yes	15
HU	Yes	Yes	2	1	5	Yes	n.a.	1.5	Yes	Yes	n.a.	1.5	Yes	n.a.	0.3	Yes	Yes	Yes	Yes	No	/	/	No	No	15
МТ	Yes	No	/	/		No	/	/	No	No	/	/	No	/	/	No	No	No	Yes	No	/	/	No	No	2
NL	No	No	/	/	4	Yes	n.a.	n.a.	No	Yes	n.a.	n.a.	No	/	/	Yes	No	Yes	Yes	No	/	/	No	No	9
AT	Yes	No	/	/	4	No	/	/	No	No	/	/	No	/	/	Yes	No	Yes	Yes	Yes	n.a.	1.5	Yes	Yes	11
PL	Yes	No	/	/	5	Yes	6	1.5	No	Yes	6	1.5	Yes	6	0.3	Yes	Yes	Yes	Yes	No	/	/	No	No	13
PT	Yes	No	/	/	2	No	/	/	Yes	No	/	/	No	/	/	No	Yes	No	Yes	No	/	/	No	No	6
RO	No	Yes	2	1	5	Yes	6	1.5	No	No	/	/	No	/	/	Yes	Yes	Yes	Yes	No	/	/	Yes	No	12
SI	Yes	No	/	/		No	/	/	No	No	/	/	No	/	/	No	No	Yes	Yes	Yes	n.a.	1.5	No	No	3
SK	Yes	Yes	n.a.	n.a.	3	Yes	n.a.	1.5	No	No	/	/	No	/	/	Yes	No	Yes	Yes	No	/	/	No	No	9
FI	Yes	No	/	/	1	No	/	/	No	No	/	/	No	/	/	Yes	No	No	Yes	No	/	/	No	No	4
SE	Yes	No	/	/		Yes	6	1.5	No	No	/	/	No	/	/	Yes	No	Yes	Yes	Yes	n.a.	1.5	No	No	6

MS / region	a. Land lying fallow	b. Terraces	С	w	c. Landscape features	d. Buffer strips and field margins	С	w	e.Hectars of agrofforestry	f. Strips eligible hect. along forest edges / NO PRODUCTION	С	w	f. Strips eligible hect. along forest edges / WITH PRODUCTION	С	w	g.Areas with short rotatiio copice	h. Afforested areas	i.Areas with catch crops or green cover	j.Areas with nitrogen fixing crops	m. Land lying fallow with melliferous plants	С	w	k. Areas with Miscanthus	I. Areas with Silphium perfoliatum	EFA per MS/ region
UK/EN	Yes	No	/	/	1	Yes	6	1.5	No	No	/	/	No	/	/	No	No	Yes	Yes	No	/	/	No	No	5
UK/NI	Yes	No	/	/	4	No	1	/	Yes	No	1	/	No	/	/	Yes	Yes	No	Yes	No	/	/	No	No	9
UK/SC	Yes	No	,	/	1	Yes	n.a.	1.5	Yes	No	/	,	No	,	/	No	No	Yes	Yes	No	/	,	No	No	6
UK/WA	Yes	No	,	,	2	No	/	/	No	No	,	,	No	,	,	Yes	Yes	No	Yes	No	,	,	No	No	6
MS	26	6	,	,		21		,	10	10	,	,	5	,	,	21	14	20	26	9	,	,	7	4	

CHOICES ON ECOLOGICAL FOCUS AREAS

Yes: EFA activated No: EFA not activated

CHOICES ON CONVERSION (C) AND WEIGHTING (W) FACTORS

-		
	N.A	MS chose the option "Factor not activated"
	/	MS did not activate the EFA type

LANDSCAPE FEATURES

Further to Article 45 of Reg. (EU) No 639/2014MS can choose from 6 types of landscape features. Column c. "Landscape features" indicates a number of landscape features activated by each MS. Column N of EFA (*): the number of activated EFA includes all activated landscape features.

Table A.10: Ecological Focus Area (EFA) – Member States' choices for land lying fallow (period) and land lying fallow for melliferous plants

MS/	Land ly	ring fallow	Land lying fallow fo	
region	start date	end date	start date	end date
BE-FL	01/03	31/08		
BE-WA	15/02	15/08		
BG	01/01	15/07		
CZ	01/01	15/07		
DK	01/01	31/12 (Exceptions: 1/07 if follow-up crop, 1/10 or 1/11 if spring crop on clay soils); selective cutting of undesirable plants allowed)	01/01 (Mechanical soil treatment and seedling of a mixture of pollen and nectar rich species by 30/04)	31/12
DE	01/01	31/12 (exceptions: 1/08 for winter crops and grazing of sheep and goats; from 1/07 Länder may permit grazing in specific circumstances).	01/01 (if sowing in the year of application - by 31/05)	31/12
EE	15/02	15/08 (at least 6 months before the date)		
IE	01/01	31/07		
EL	01/01	31/10		
ES	01/01	30/06 (No production min 9m from the previous harvest including Oct of N- 1)	1/01	30/09
FR	01/03	31/08	01/03	31/08
HR	15/02	15/08		
IT	01/01	30/06	01/01	31/07
CY	01/02	31/07		
LV	15/01	15/07		
LT	01/01	31/07		
LU	01/01	30/06	01/01	30/06
HU	01/01	31/08		
MT	01/01	30/06		
AT	01/01	31/07	01/01	31/08
PL	01/01	31/07		
PT	01/02	31/07		
SI	01/01	31/07	01/05	31/10
SK	01/03	01/09		
FI	01/01	15/08		
SE	01/01	15/07	01/01	15/07
UK-EN	01/01	30/06		
UK-NI	01/02	31/07		
UK-SC	15/01	15/07		
UK-WA	01/02	31/07		

Table A.10bis: Ecological Focus Area (EFA) – Member States' choices for Landscape Features

Table Aire	DIS. EC	<u>ologi</u>	cai i o	ds Area (EFA) - Member States Choices for Landsc						nuscape reacures										
MS	Hedges, wooded strips or trees in line	С	w	Isolated trees	С	w	Field copses including trees, bushes or stones	С	w	Ponds	С	w	Ditches	С	w	Traditional stone walls	С	w	Other landscape features	EFA per MS/ region
BE-FL	Yes	n.a.	2	No	/	/	Yes	n.a.	1.5	Yes	n.a.	1.5	Yes	3	2	No	/	/	No	4
BE-WA	Yes	5	2	Yes	20	1.5	Yes	n.a.	1.5	Yes	n.a.	1.5	Yes	3	2	No	/	/	No	5
BG	Yes	5	2	No	/	/	Yes	n.a.	1.5	No	/	/	No	/	/	No	/	/	No	2
CZ	Yes	n.a.	2	Yes	n.a.	1.5	Yes	n.a.	1.5	No	/	/	Yes	n.a.	2	No	/	/	Yes	5
DK	No			No	/	/	No			Yes	n.a.	n.a.	No	/	/	No	/	/	Yes	2
DE	Yes	n.a.	2	Yes	20	1.5	Yes	n.a.	1.5	No	/	/	Yes	n.a.	2	Yes	1	1	Yes	6
EE	Yes	n.a.	n.a.	No	/	/	Yes	n.a.	n.a.	No	/	/	Yes	n.a.	n.a.	Yes	n.a.	n.a.	No	4
IE	Yes	5	2	No	/	/	Yes	n.a.	1.5	No	/	/	Yes	3	2	No	/	/	No	3
EL	Yes	5	2	No	/	/	Yes	n.a.	1.5	No	/	/	Yes	3	2	No	/	/	No	3
ES	No			No	/	/	No			No	/	/	No	/	/	No	/	/	No	
FR	Yes	5	n.a.	Yes	20	1.5	Yes	n.a.	1.5	Yes	n.a.	1.5	Yes	3	2	Yes	1	1	No	6
HR	Yes	5	2	Yes	20	1.5	Yes	n.a.	1.5	Yes	n.a.	1.5	Yes	3	2	Yes	1	1	No	6
IT	Yes	n.a.	2	Yes	20	1.5	Yes	n.a.	1.5	Yes	n.a.	1.5	Yes	n.a.	2	Yes	n.a.	n.a.	Yes	7
CY	No			Yes	20	1.5	No			No	/	/	No	/	/	No	/	/	No	1
LV	Yes	n.a.	2	Yes	n.a.	1.5	Yes	n.a.	1.5	Yes	n.a.	1.5	Yes	3	2	No	/	/	No	5
LT	No			No	/	/	Yes	n.a.	1.5	Yes	n.a.	1.5	Yes	3	2	No	/	/	No	3
LU	Yes	5	2	Yes	20	1.5	Yes	n.a.	1.5	Yes	n.a.	1.5	No	/	/	No	/	/	No	4
HU	Yes	n.a.	2	Yes	20	1.5	Yes	n.a.	1.5	Yes	n.a.	1.5	No	/	/	No	/	/	Yes	5
MT	No			No	/	/	No			No	/	/	No	/	/	No	/	/	No	
NL	Yes	5	2	Yes	20	1.5	Yes	n.a.	1.5	Yes	n.a.	1.5	No	/	/	No	/	/	No	4
AT	No			No	/	/	No			Yes	n.a.	n.a.	Yes	n.a.	n.a.	Yes	n.a.	n.a.	Yes	4
PL	Yes	5	2	Yes	20	1.5	Yes	n.a.	1.5	Yes	n.a.	1.5	Yes	3	2	No	/	/	No	5
PT	No			No	/	/	Yes	n.a.	1.5	No	/	/	No	/	/	No	/	/	Yes	2
RO	Yes	5	2	Yes	20	1.5	Yes	n.a.	1.5	Yes	n.a.	1.5	Yes	3	2	No	/	/	No	5
SI	No			No	/	/	No			No	/	/	No	/	/	No	/	/	No	
SK	Yes	n.a.	2	Yes	n.a.	1.5	Yes	n.a.	1.5	No	/	/	No	/	/	No	/	/	No	3
FI	No			No	/	/	No			No	/	/	No	/	/	No	/	/	Yes	1
SE	No			No	/	/	No			No	/	/	No	/	/	No	/	/	No	
UK-EN	Yes	5	2	No	/	/	No			No	/	/	No	/	/	No	/	/	No	1
UK-NI	Yes	5	2	No	/	/	No			No	/	/	Yes	3	2	Yes	1	1	Yes	4
UK-SC	Yes	5	2	No	/	/	No			No	/	/	No	/	/	No	/	/	No	1
UK-WA	Yes	5	2	No	/	/	No			No	/	/	No	/	/	Yes	1	1	No	2
MS	18			14			19			13			15			7			9	

CHOICES ON LANDSCAPE FEATURESYes: EFA activated No: EFA not activated

CHOICES ON CONVERSION (C) AND WEIGHTING (W) FACTORS

_		to our court interest (c) must be in interest (ii) interests
	N.A	MS chose the option "Factor not activated"
Ī	/	MS did not activate the EFA type

Table A.11: Ecological Focus Area (EFA) – Member States' choices for Landscape Features (LF)

MS/region	Hedges, wooded strips or trees in line	Isolated trees	Field copses including trees, bushes or stones	Ponds	Ditches	Other landscape features under GAEC or SMR	Traditional stone walls	No of LF per MS/ region
BE-FL	GAEC 7 SMR 2 SMR 3		GAEC 7 SMR 2 SMR 3	GAEC 7 SMR 2 SMR 3	GAEC 7 SMR 2 SMR 3			4
BE-WA	GAEC 7	Art. 45	Art. 45	GAEC 7	GAEC 7			5
BG	Art. 45		Art. 45					2
CZ	GAEC 7	GAEC 7	GAEC 7		GAEC 7	GAEC 7		5
DK				GAEC 7		GAEC 7		2
DE	Art. 45 GAEC 7	Art. 45 GAEC 7	Art. 45 GAEC 7		Art. 45 GAEC 7	GAEC 7	Art. 45 GAEC 7	6
EE	GAEC 7		GAEC 7		GAEC 7		GAEC 7	4
IE	GAEC 7		Art. 45		GAEC 7			3
EL	Art. 45 GAEC 7		Art. 45		Art. 45			3
FR	Art. 45 GAEC 7	Art. 45	Art. 45 GAEC 7	Art. 45 GAEC 7	Art. 45		Art. 45	6
HR	Art. 45 GAEC 7	Art. 45 GAEC 7	Art. 45 GAEC 7	Art. 45 GAEC 7	Art. 45 GAEC 7		Art. 45 GAEC 7	6
ΙΤ	Art. 45 GAEC 7 SMR 2 SMR 3	Art. 45 GAEC 7 SMR 2 SMR 3	Art. 45	Art. 45 GAEC 7 SMR 2 SMR 3	Art. 45 GAEC 7 SMR 2 SMR 3		Art. 45 GAEC 7 SMR 2 SMR 3	6
CY		Art. 45						1
LV	GAEC 7	GAEC 7	Art. 45 GAEC 7	Art. 45	Art. 45			5
LT			Art. 45	Art. 45	Art. 45			3
LU	GAEC 7 SMR 2 SMR 3	GAEC 7 SMR 2 SMR 3	GAEC 7 SMR 2 SMR 3	GAEC 7 SMR 2 SMR 3				4
HU	Art. 45	GAEC 7	GAEC 7	GAEC 7		GAEC 7		5
NL	Art. 45	Art. 45	Art. 45	Art. 45				4
ΑT				GAEC 7	GAEC 7	GAEC 7	GAEC 7	4
PL	Art. 45	Art. 45 GAEC 7	Art. 45	Art. 45 GAEC 7	Art. 45 GAEC 7			5
PT			GAEC 7			GAEC 7 SMR 2 SMR 3		2
RO	Art. 45 SMR 2 SMR 3	Art. 45 GAEC 7 SMR 2 SMR 3	Art. 45 SMR 2 SMR 3	Art. 45	Art. 45			5
sĸ	GAEC 7 SMR 2 SMR 3	GAEC 7 SMR 2 SMR 3	GAEC 7 SMR 2 SMR 3					3
FI						GAEC 7		1
UK-EN	Art. 45 GAEC 7							1
UK-NI	Art. 45 GAEC 7				Art. 45 GAEC 7	GAEC 7	GAEC 7	4
UK-SC	Art. 45 GAEC 7							1
UK-WA							Art. 45	1

Art. 45: Indicates MS applies requirements set in Article 45 of Regulation (EU) No 639/2014; GAEC7 – SMR 2 – SMR 3: Indicates MS activated EFA cross/compliance elements.

Table A.12: Ecological Focus Area (EFA) – Member States' choices for catch crops/green cover

MS /	Geographical level for the	Period for growing	/ retention period						
regions	definition of the period	Start date	End date						
BE FI	Regional	Polders: 20/08; loam region: 01/10; other regions: 01/11.	Polders: 15/10; loam region: 30/11; other regions: 31/01.						
BE Wa	Regional (actual period set at farm level)	Sowing between 1/06 and 1/10	8 weeks from the date of sowing						
BG	National	1/10	1/12						
CZ	National	31/7 (summer option) 6/9 (winter option) 1/8 (undersowing)	24/9 (summer) 31/10 (winter) 24/9 (undersowing)						
DK	National	30/6	19/10						
DE	national	2/10	31/12						
IE	national	15/09	01/12						
FR	Sub- national / departmental (8 weeks within the set period)	2/07 (not ealier than)	31/12 (not later than)						
HR	National	20/08	15/10						
LV	National	1/09	31/10						
LT	National	15/08 (for undersowing – the period to undersow between 1/04 and 30/06)	15/10 (to be sown after 30/06) & be visible starting 1/09						
LU	National	1/11	1/01						
HU	National (actual period set at farm level)	60 days of the period, farmers declare sowing date within 15 days of sowing	1/10						
NL	National (8 weeks within the set period)	15/07	15/10						
АТ	National, periods depend on the pre/defined type of mixture	1) 31/07 2) 20/08 3) 31/08 4) 20/09	1) 15/10 2) 15/11 3) 15/02 4) 01/03						
PL	National (possibility of setting the actual period at farm level	1) 20/08 (sowing from 1/07) (stubble intercrop) 2) 1/10 (sowing from 1/07) (winter intercrop)	1) 15/10 (or 8 weeks from the date of sowing upon a declaration by a farmer) 2) 15/02 (winter intercrop)						
RO	National (period set at farm level)		8 weeks, farmers declare the date of sowing						
SI	National	15/08	16/10						
SK	National (period set at farm level)	1) sowing by 31/07 (summer catch crops) 2) sowing by 30/09	8 weeks from the date of sowing						
SE		1/09	31/10 (Undersowing to be established and maintained until 31/10)						
UK-EN	Regional	Catch Crops 20/08 (crops established by 14/08) & Cover Crops	Catch Crops 14/10 & Cover Crops 15/01						
	Regional	30/09							

Table	<u> A.1</u>	3: Ec	olog	jical	Foci	us Ar	<u>ea (</u>	EFA)	<u> – M</u>	<u>emb</u>	er S	tates	s' ch	oices	<u>for</u>	Sho	rt Rota	otation Coppice								
pecies	Maple	Alder	Birch	Sweet chestnut	Hornbeam	Hazel	Ash	Mulberry	Poplar	Wild	Plane	Oak	Willow	Rowan	Lime	EIm	SRC / MS or	Requirements for mineral fertilisers and plant protect products								
MS / Species	Acer	Alnus	Betula	Castanea sativa	Carpinus	Corylus spp.	Fraxinus spp.	Morus	Populus	Prunus avium	Platanus	Quercus	Salix	Sorbus aucuparia	Tilia	Ulmus	regio n	Mineral fertilisers	Plant Protection Products							
BE/FL	х	х				х	х		х				х			х	7	Not allowed	Pesticides not allowed							
BE/WA	х	х	х		х	х			х	х			х	х	х		10	Not allowed	Pesticides not allowed. Herbicides allowed 1st year							
BG		х				х		x	х		x		х		х	х	8	Not allowed	PPP allowed only for poplars and willow up to 2y of age.							
cz		х				х	х		х				х				5	Not allowed	Not allowed							
DK	х	х	х		х	х	х		х			х	х			х	10	Allowed with limits	Not allowed							
DE		Х	х				х		х			х	х				6	Not allowed	Not allowed							
EE													х				1	Not allowed	Not allowed							
IE	х	х	х	х		х	х		х			х	х		х		10	Not allowed	Herbicides and insecticides not allowed for 2 years with exceptions							
FR	X	X	x	X	X		X		x	х			х				9	Not allowed	Not allowed							
HR		X	х	X	X		X		x				х				7	Not allowed	Pesticides not allowed							
IT		х							х		х		х			х	6	Not allowed	Not allowed, except bio insecticides							
LT		х							х				х				3	Not allowed	Allowed (except on flowering SRC) with conditions							
LU	X	X	х						x				х				5	Not allowed	Herbicide allowed in 1 st year							
HU	X	X					X		x				х				5	Not allowed	Not allowed							
NL													х				1	Not allowed	Not allowed							
AT		x	х				X		х				Х				5	Not allowed	Allowed in 1st year ; later for specific purposes							
PL			х						х				х				3	Allowed with limits	Not allowed							
RO									x				х				2	No information	No information							
SK		х	х	х	х		х		х	х			х				8	Not allowed	Not allowed							
FI									х				х				2	Not allowed	Herbicides allowed in year 1 and after 31/08 in last year							
SE													х				1	Allowed only in 1st year	Pesticides allowed in 1st year							
UK-NI	x	х	х	х		х	х		х				х		x		9	Not allowed	Allowed until end of 2 year							
UK-WA	х	х	х	х		х	х		х				х		х		9	Not allowed	No information							
MS /SPC	7	15	1	5	5	6	12	1	18	3	2	3	21	1	4	4										

Table A.14: Ecological Focus Area (EFA) – Member States' choices for nitrogen-fixing crops

Common name	Botanical name	АТ	BE FL	BE Wa	BG	CR	CY	CZ	EE	FI	FR	DE	GR	HU	IT	LV	LT	LU	МТ	NL	PL	PT	RO	SK	SI	ES	SE	UK EN	UK NI	UK SC	UK W A	MS /NF C
Kidney vetch	Anthyllis							x																								1
Pinut	Arachis				X						Х		X		X							х				X						6
Crown vetch	Coronilla varia							х						х																		1
Chickpea	Cicer	Х			Х	Х	Х	Х			Х		Х	Х	Х			Х	Х		Х	Х	Х			Х	Х	Х		Х	Х	17
Dolichos	Dolichos lala														х																	1
Galega	Galega													х		х	х															3
Soybean	Glycine	х	Х	х	х	Х		х		Х	х	х		х	Х	х				х	х	х	Х	Х	Х	х		х			Х	22
Liquorice	Glycyrrhiza glabra														x																	1
French honeysuck ler	Hedysaru m coronariu m														x				x							x						3
Vetchlings	Lathyrus					x	x	x						x	X						x				X	x						8
Lentil	Lens	Х			X	X	X	X			X	Х	X	X	X		Х	Х			X		X	Х		Х		Х		Х	X	17
Birds foot/ trefoil	Lotus			х	х	х		х	х		х	х	х	х	X	х	х			х	х							х		х	х	15
Lupin	Lupinus	х	X	х	х	x		X		X	X	x	x	X	X	x	x	x		x	x	х	X	x	X	X	x	x	X	x	x	23
Alfalfa	Medicago	Х	Х	Х	Х	Х	Х	Х	Х	Х	Х	Х	Х	Х	Х	Х	Х	Х		Х	Х	х	Х	Х	Х	Х	Х	Х		Х	Х	25
Sweet Clover	Melilotus							х	х	x	х	х		х		х	х				х							х			х	10
Sainfoin	Onobrychis			X	х			х	x		х	х		х	X	х	х			x	х		X			X		х			x	15
Bird's/foot	Ornithopus							X			X	X					X				х	X										6
Bean	Phaseolus				х	X	X	х	X	X	х	х	X	х	X				х		х	х	X	х		х	х	х	X	х	X	19
Pea	Pisum	Х	X	Х	х	Х	Х	Х	Х	X	Х	х	Х	Х	X	Х	Х	Х	Х		х	х	X	Х	X	Х	х	х	X	Х	Х	25
Clover	Trifolium	Х	Х	х	Х	Х	Х	Х	Х	X	Х	х	Х	Х	X	х	х	х		Х	х	Х	Х	Х	Х	х	х	х		х	Х	26
Fenugreek	Trigonella							х			х			х	х											х		х				6
Vetch (exc. Faba bean)	Viccia (exept Vicia faba)	х	x	х	х	x	x	х	x	x	х	x	x	х	x	х	x	х	х	х		х		х	x	х	x	х		x	х	25
Faba bean	Vicia faba	х	X	x	x	x	x	x	X	X	x	x	x	x	X	x	x	x	x	x	x	x	X	x	X	x	х	x	X	х	X	26
Bean	Vigna spp.				х	X	X		Х		X		X		X				Х				X					Х	X	X	X	10
NFC / MS	or region	9	7	9	14	13	10	19	11	9	17	13	12	16	19	11	12	8	7	8	14	11	11	9	8	15	8	15	5	11	14	

Table A.15 Environmentally Sensitive Permanent Grassland inside and outside Natura 2000 areas

Table A.15	<u>Environmental</u>		<u>nanent Grasslai</u>	nd inside and outside Na	itura 2000 areas	
	Total area of permanent grassland (PG) in Natura 2000 (ha)	Total area of designated sensitive grassland in Natura 2000 (Art. 45(1) first paragraph) - ESPG in Natura 2000 (ha)	% ESPG in Natura 2000 / total area PG in Natura 2000 (per MS or region)	% ESPG in Natura 2000 / total area PG in Natura 2000 (per MS)	Total area of designated sensitive grassland outside Natura 2000 (Art. 45(1) second paragraph)	% further ESPG/ ESPG in Natura 2000
BE-FL	22.030	8.245	37%	30% (Belgium)	3487,63	42%
BE-WA	27.155	6.552	24%			
BG	425.491	425.491	100%	100%	-	
CZ	140.058	140.058	100%	100%	278224,9	199%
DK	36.466	7.677	21%	21%	-	
DE	1.001.167	580.126	58%	58%		
EE	38.118	3.982	10%	10%		
IE	795.552	30.175	4%	4%		
EL	463.205	463.205	100%	100%		
ES	6.730.984	2.613.228	39%	39%	-	
FR	1.760.000	1.111.000	63%	63%	-	
HR	59.142	33.050	56%	56%		
IT	1.050.647	1.050.647	100%	100%	-	
CY	1.121	852	76%	76%		
LV	57.059	5.909	10%	10%	5941	101%
LT	43.320	24.034	55%	55%		
LU	17.921	3.122	17%	17%	3500,87	112%
HU	452.082	452.082	100%	100%	<i>.</i>	
MT	No grassland	No grassland	N/A	N/A		
NL	49.858	49.858	100%	100%		
AT	260.144	24.695	9%	9%		
PL	673.546	256.390	38%	38%		
PT	284.050	3.757	1%	1%		
RO	1.018.699	704.177	69%	69%		
SI	75.746	20.850	28%	28%		
SK	142.643	142.643	100%	100%		
FI	3.294	3.294	100%	100%		
SE	49.460	49.058	99%	99%	-	
UK-EN	265.162	265.162	100%	60% (UK)		
UK-NI	38.422	38.422	100%			
UK-SC	602.022	332.705	48%			
	692.823	332.703	10 70			
UK-WA	97.595	63.517	65%		18621,05	29%

Table A.16. Derogations from some greening requirements for claim year 2018 - UPTAKE of derogations by MS

Filled box indicates whether MS was covered by the derogation of which: Y - MS decided to apply it, N - MS decided not to apply it

No Decision	Derog. from	Article in the corresponding decision, scope & conditions	BE- FL	BE- WA	DE	DK	EE	FR	LV	LT	IE	NL	PT	PL	SE	FI	UK- EN	UK- NI	UK- SC	UK- WA
C(2018) 2102 of 12.4.2018	CD - 44(1) 1 sub BR	farms 10-30 ha exempted from CD - farms in affected areas with min 30% loss of winter sowings area				Y	Y		Y	Y				Y		N				
Rainfalls & floods	CD - 44(1) 2 sub BR	farms 30-150 ha – 2 crops for CD – farms in affected areas with min 30% loss of winter sowings area				Y	Y		Y	Y				Y		N				
	CD - 44(3)(d) BR	exempted from CD – farms above 62 nd parallel in affected areas with min 30% loss of winter sowings area for 2018														N				
C(2018)3861 of 21.6.2018 Rainfalls,	CD - 44(1) 1 sub BR	farms 10-30 ha exempted from CD – farms in affected areas with early spring crops cultivated alone or with winter crops/other spring crops									Y							Y	Y	
snowfalls or frost	CD - 44(1) 2 sub BR	farms > 30 ha exempted from CD - farms in affected areas with early spring crops cultivated alone or with winter crops/other spring crops									Y							Y	Y	
	CD - 44(1) 2 sub BR	> 30ha - 2 crops - farms in affected areas with early spring crops cultivated alone or with winter crops/other spring crops															Y			Y
C(2018) 5458 of 14.8.2018	CD - 44(4) BR	LLF remains distinct crop even if grazed/ harvested – farms in affected areas & where livestock located	Y	Υ		Υ	N	Y	Y	N			Y	Y	Υ	Υ				
C(2018) 6085 of 18.09.2018 (FR, BE) Drought	EFA LLF - 45(2) DR	LLF remains as EFA even if harvested/grazed – farms in affected areas & where livestock located	Y	Y		Y	Y	Y	Y	Y			Y	Y	Y	Y				
C(2018) 6085 of 18.09.2018	EFA CC - 45(9) DR	Catch crops without mixture counted for EFA if grass or herb forage sown - farms in affected areas & where livestock located	Y	Y	N	Υ		N	N	Y	N	Y		Υ	Y		Y		Y	
Drought	EFA CC- 45(9) DR	Catch crops for EFA may include winter crops provided sown for harvesting for forage or for grazing – farms in affected areas & where livestock is located	Y	Y	N	Y		N	N	N	N	Y		Y	Y		Y		Y	
	EFA CC - 45(9) DR	Catch crops for EFA with shorter (than 8 weeks) retention provided followed by winter crops –farms in affected areas and areas where soil unsuitable for preparatory work for sowing	N	N	N	N		N	N	Y	N	Y		Y	N		Y		Y	

BR: Regulation (EU) No 1307/2013, DR: Delegated Regulation (EU) No 639/2014

Table A.17 Derogation related to drought: Shorter than 8 weeks 'retention period' for catch crops or green cover

MS	Period for growin	g / retention period									
	Start date	End date									
LT	15/08	20/09									
NL	Period shorte	ened to 6 weeks									
PL	shortened to 6 week	1/07 - 20/08; period ks from the moment of owing									
UK-EN	1/10	29/10									
UK-SC	Period removed										