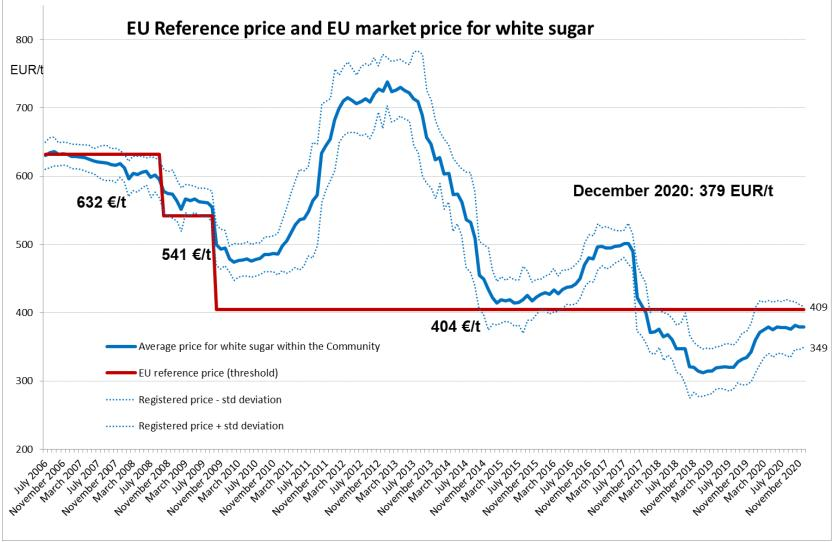


Sugar Price reporting

AGRI G 4 - Committee for the Common Organisation of Agricultural Markets

25 February 2021

EU market price for white sugar



 Stable compared to previous month



EU and Regional market prices for white sugar

Commission Regulation - R 2017/1185 Art. 12 (a) - Annex II 1.

Average price for white sugar within the Community

Ex-work prices for homogeneous granulated crystal, standard quality, in bulk or big bags

Region 1: AT – CZ – DK – FI – HU – LT – PL – SE – SK

Region 2: BE - DE - FR - UK - NL

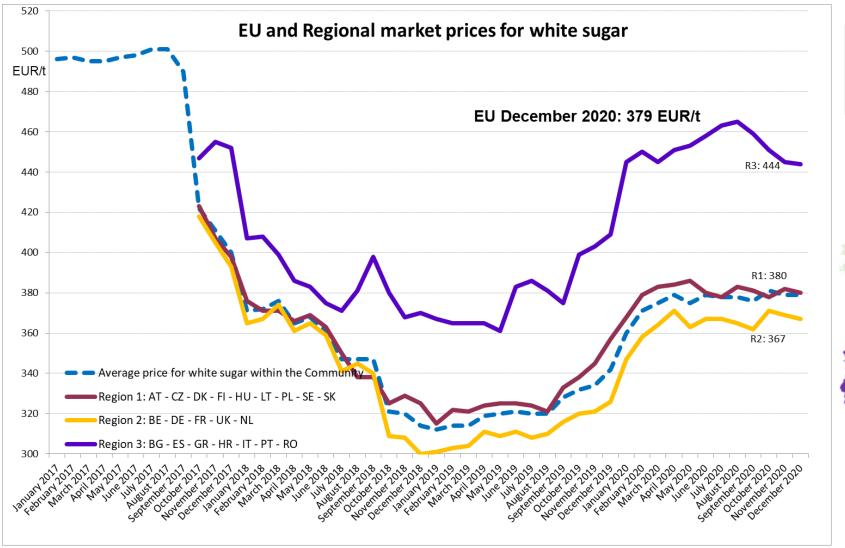
Region 3: BG - ES - GR - HR - IT - PT - RO

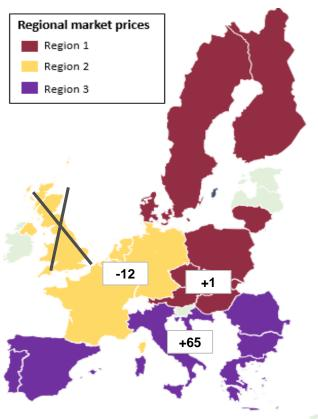
in €/t	EU		Region 1	Region 2	Region 3
	average (1)	std dev (2)	average (1)	average (1)	average (1)
December 2019	342	43	357	326	409
January 2020	360	48	368	347	445
February 2020	371	47	379	358	450
March 2020	375	40	383	364	445
April 2020	379	39	384	371	451
May 2020	375	40	386	363	453
June 2020	379	39	380	367	458
July 2020	378	38	378	367	463
August 2020	378	41	383	365	465
September 2020	376	41	381	362	459
October 2020	381	35	378	371	451
November 2020	379	33	382	369	445
December 2020	379	30	380	367	444

 + EUR 37 / tonne compared to previous year



EU and Regional market prices for white sugar

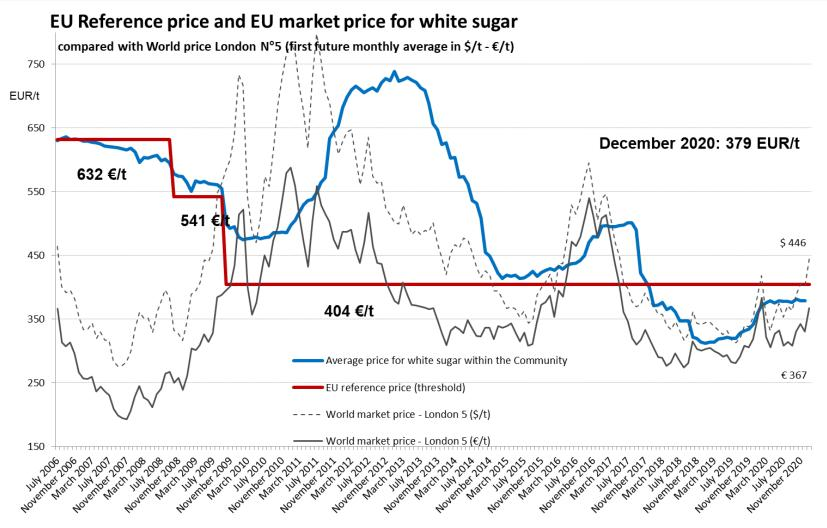




Differences between EU average price and regional average prices



EU market price for white sugar compared with World price London N°5 (first future - \$/t - €/t)



London N°5:

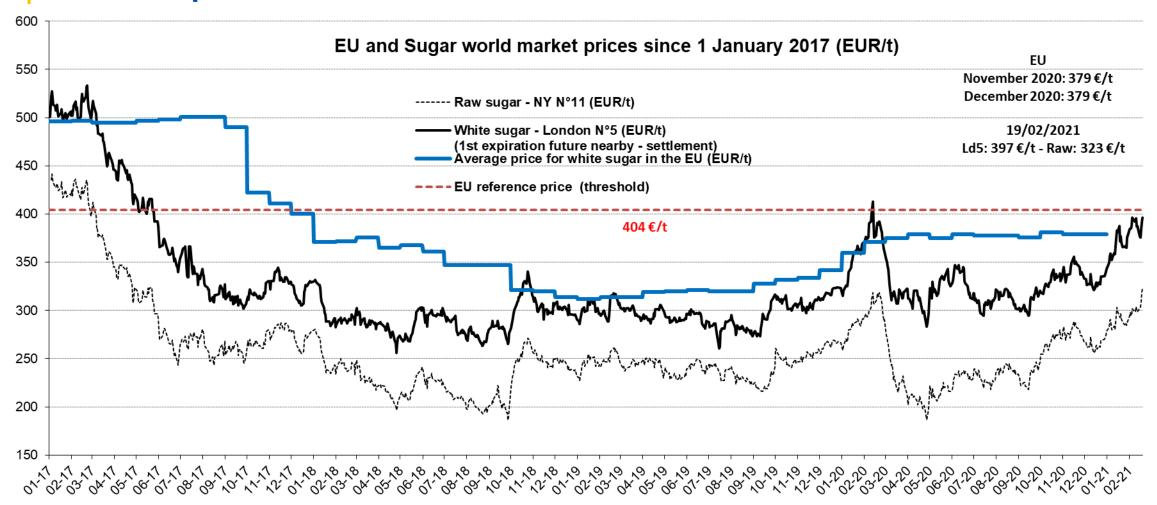
- + EUR 36 / tonne compared to previous month or + 11%
- EUR 16 / tonne compared to
 11 month ago in February (- 4%).



World prices EU and Sugar world market prices since 1 April 2010 (EUR/t) 700 650 EU 600 November 2020: 379 €/t December 2020: 379 €/t 550 500 19/02/2021 Ld5: 397 €/t - Raw: 323 €/t 450 400 350 300 ----- Raw sugar - NY N°11 (EUR/t) 250 White sugar - London N°5 (EUR/t) (1st expiration future nearby - settlement) Average price for white sugar in the EU (EUR/t) 200 ----EU reference price (threshold) 150

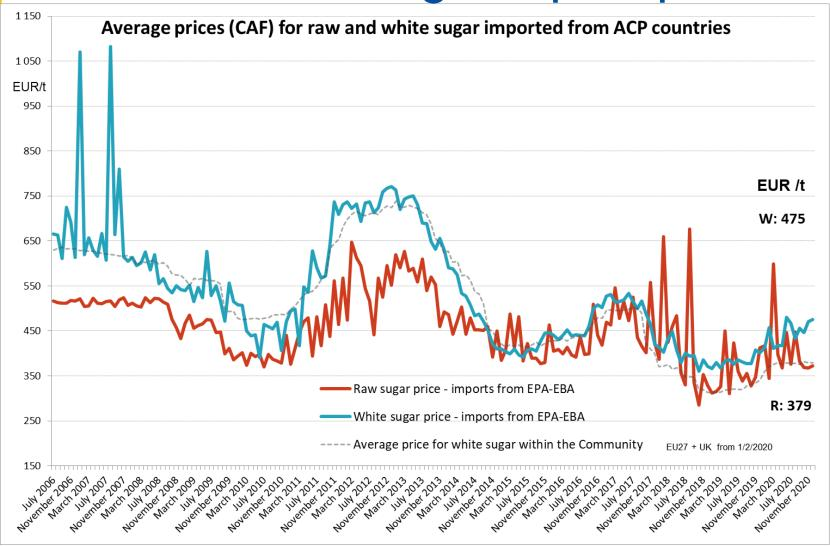


World prices





EPA / EBA average import price





Sugar Beet Price



Average price for sugar beet

Average price for sugar beet:

R 2017/1185 Art 12 (a) - Annex II 1.

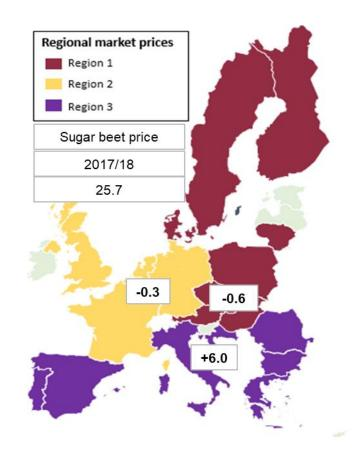
Reference period: 1/10/2017 to 30/09/2018

EU weighted average price: EUR 25.7/t

Region 1: EUR 25.1/t (AT - CZ - DK - FI - HU - LT - PL - SE - SK)

Region 2: EUR 25.4/t (BE - DE - FR - UK - NL)

Region 3: EUR 31.7/t (ES-HR-IT-RO)



Differences between EU average price and regional average prices



Average price for sugar beet

Average price for sugar beet:

R 2017/1185 Art 12 (a) - Annex II 1.

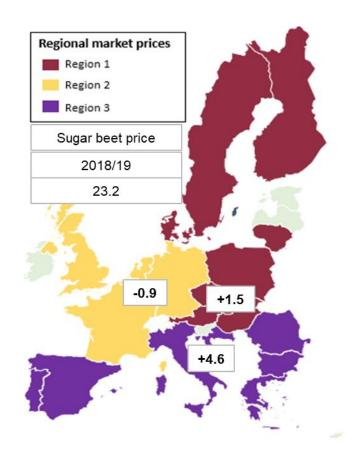
Reference period: 1/10/2018 to 30/09/2019

EU weighted average price: EUR 23.2/t (EUR -2.5/t or -10% compared to 2017/18)

Region 1: EUR 24.7/t (EUR -0.4/t -2%) (AT - CZ - DK - FI - HU - LT - PL - SE - SK)

Region 2: EUR 22.3/t (EUR -3.1/t -12%) (BE - DE - FR - UK - NL)

Region 3: EUR 27.8/t (EUR -3.9/t -12%) (ES – HR – IT – RO)



Differences between EU average price and regional average prices



Average price for sugar beet

METHODOLOGY FOR THE ESTABLISHMENT OF SUGAR BEET PRICES

- The price shall be notified as follows:
 - one weighted average price per marketing year;
 - in national currency, per tonne;
 - taking account of all of the quantities purchased by sugar beet processors from beet growers in respect of the marketing year for which the price is notified;
 - converted to 16% equivalent sugar content.
- The total corresponding quantity of sugar beet shall be notified in tonnes.



Thank you

Disclaimer:

"The United Kingdom is no longer a Member State of the European Union, however where it is deemed relevant (e.g. for comparison purposes) an EU+UK aggregate may still be displayed."

