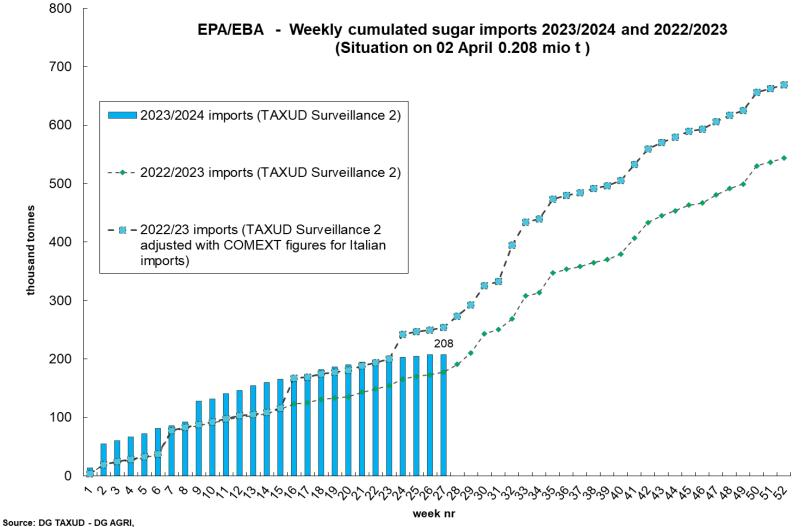


Sugar Trade statistics

AGRI E 4 - Expert Group Common Market Organisation on Arable Crops

25 April 2024

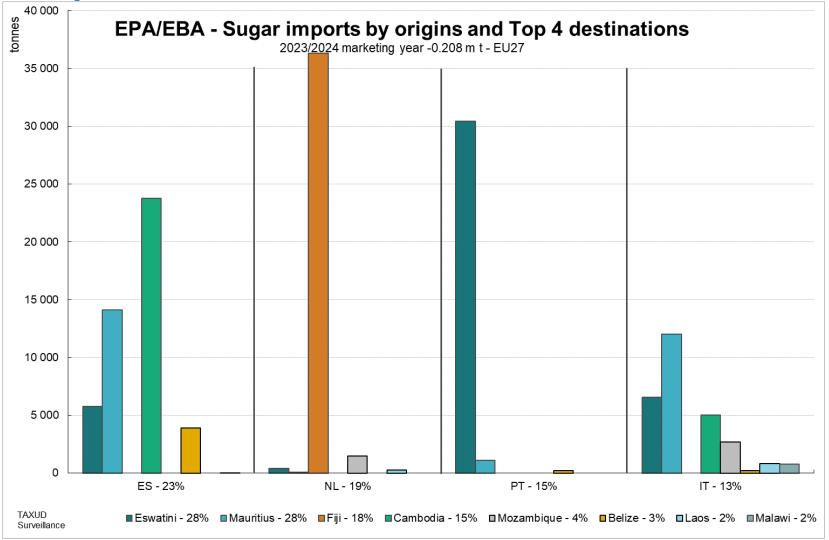
Imports EPA / EBA in 2023/2024





TAXUD Surveillance data might be provisional from week 23

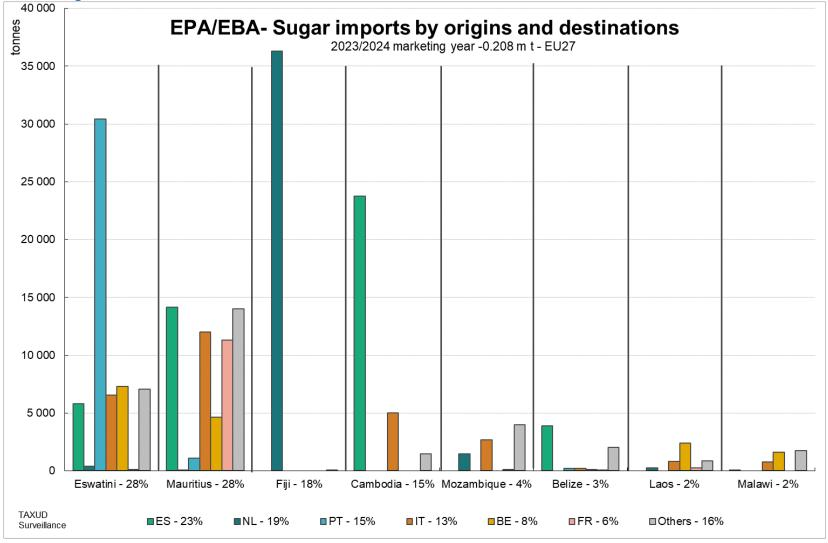
Imports EPA / EBA in 2023/2024





TAXUD Surveillance data might be provisional from week 23

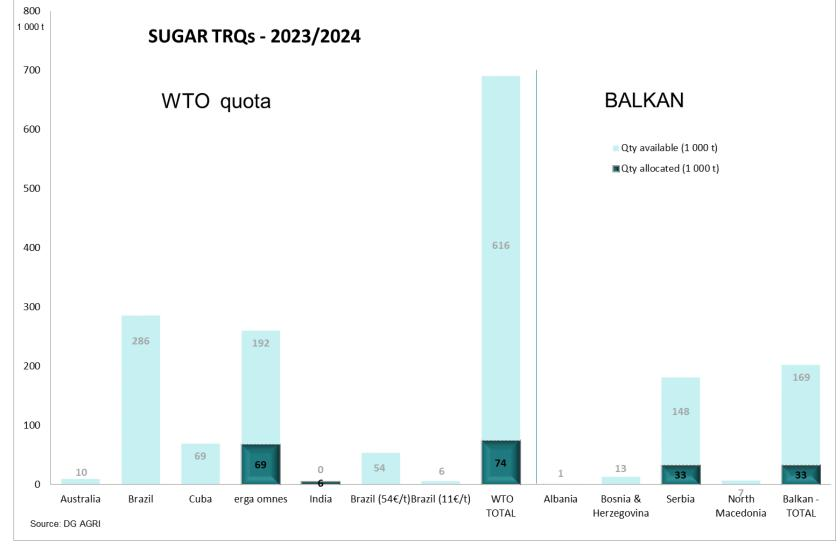
Imports EPA / EBA in 2023/2024





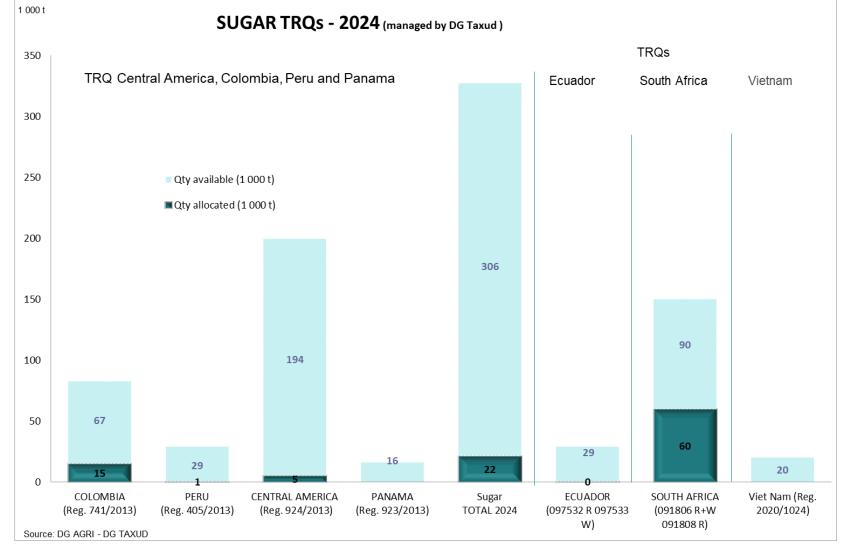
TAXUD Surveillance data might be provisional from week 23

Sugar TRQs 2023-2024 (19/04/2024)





Sugar TRQs 2024 (EU 27) (19/04/2024)





EU Total Sugar Trade Flows

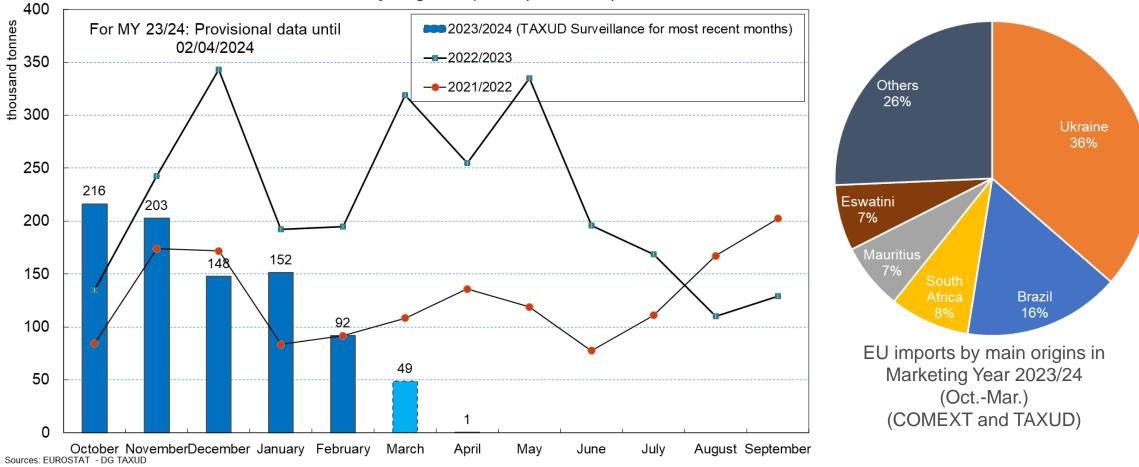


EU Sugar Imports



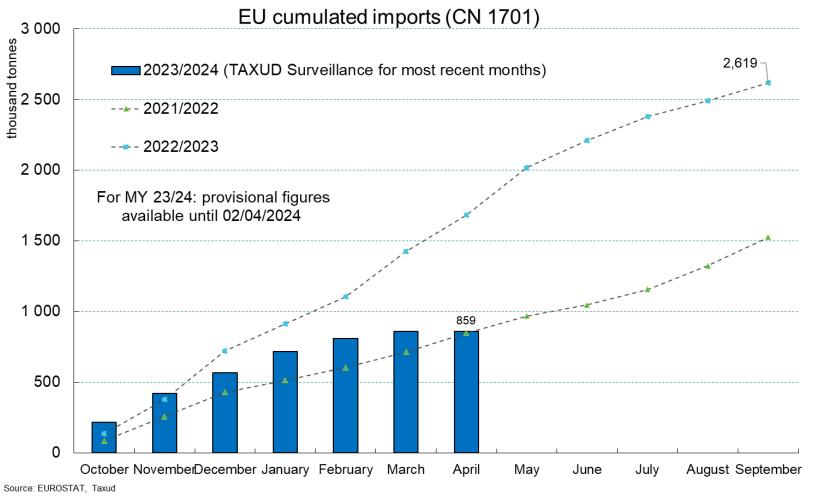
EU Total imports

EU Monthly sugar imports (CN 1701)



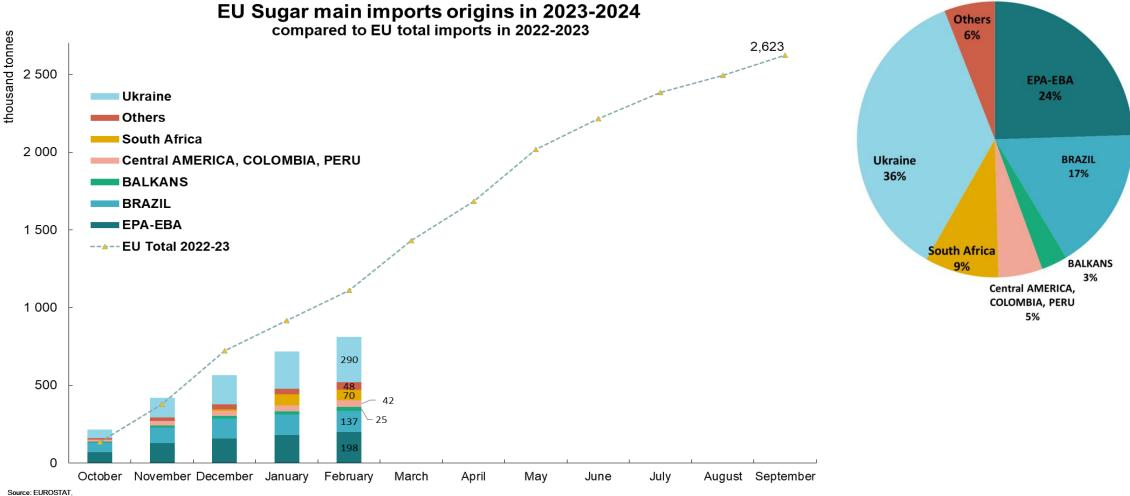
European Commission

EU Total imports





EU Total imports



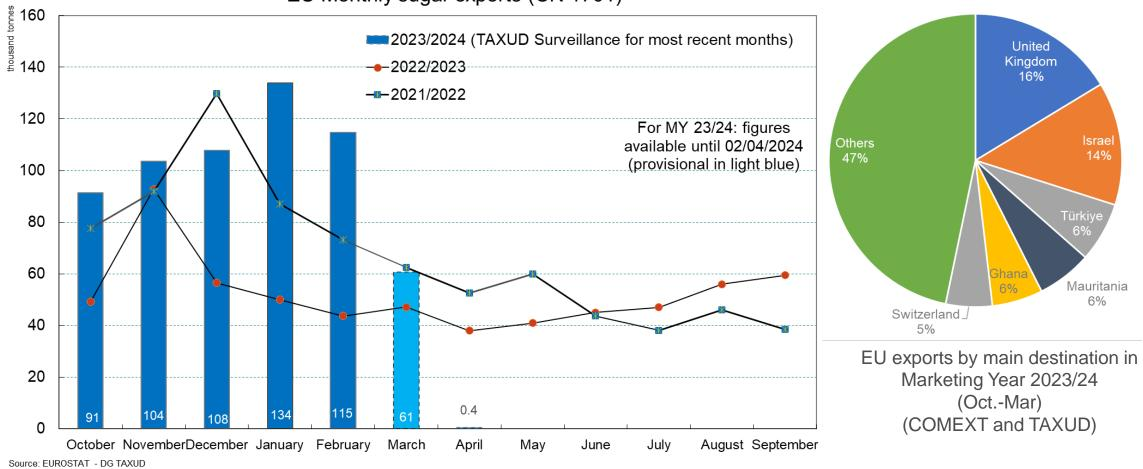


EU Sugar Exports



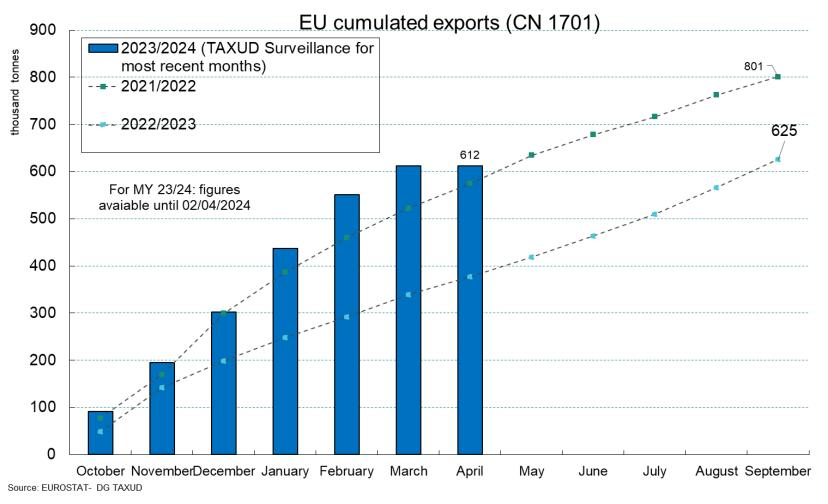
EU Total exports

EU Monthly sugar exports (CN 1701)





EU Total exports

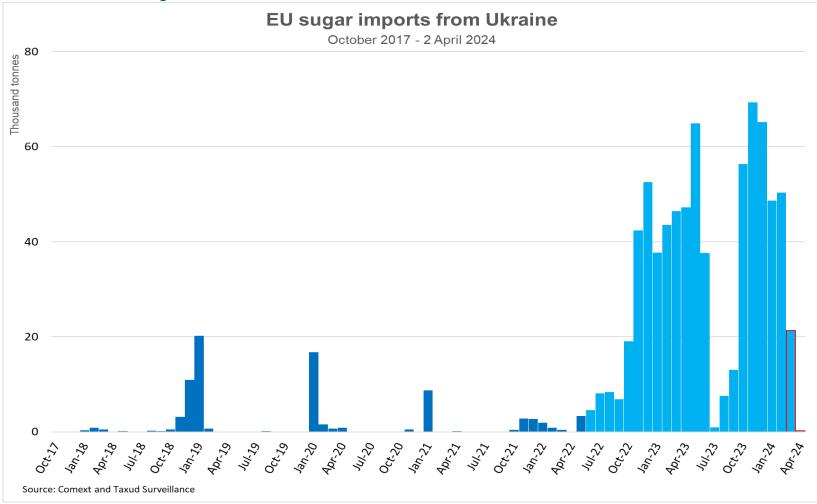




Focus on Ukraine



EU imports from Ukraine

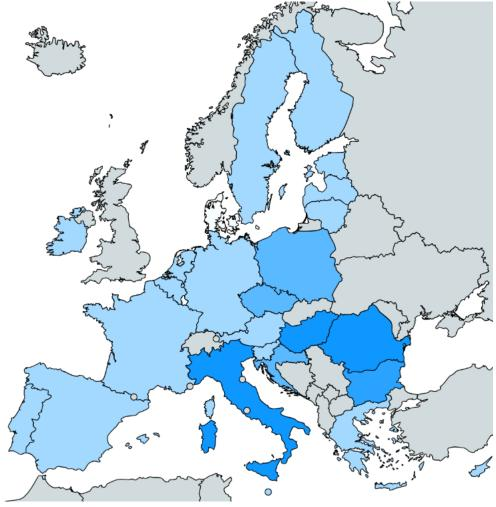


Imports March and 2 days of April 2024 from TAXUD Surveillance (bar outlined in red) which are provisional.. In light blue import data from June 2022 onwards, when the suspension of import duties started. 5/06/2023 -15/09/2023 Ukranian sugar export ban in force. Source: COMEXT and TAXUD Surveillance



EU imports from Ukraine

(in tonnes)	Oct.22-Mar.23	Oct.23-Mar.24*	Share (current MY)
Italy	27 041	61 899	20%
Hungary	24 161	49 783	16%
Romania	73 470	47 723	15%
Bulgaria	16 720	39 896	13%
Czechia	11 986	23 22 1	7%
Croatia	14 923	19 436	6%
Poland	35 847	17 777	6%
Germany	476	9 828	3%
Slovenia	5 028	9 123	3%
Lithuania	4 011	6 979	2%
Spain	4 151	7 2 7 1	2%
Greece	18 874	6 390	2%
Austria	132	4 462	1%
Latvia	1 946	3 345	1%
France	1 334	1 2 1 9	0.4%
Malta	0	650	0.2%
Slovakia	1 525	553	0.2%
Cyprus	0	327	0.1%
Netherlands	0	436	0.1%
Portugal	0	328	0.1%
Sweden	0	245	0.1%
Belgium	0	175	0.1%
Ireland	0	94	0.0%
Finland	0	44	0.0%
Estonia	0	43	0.0%
Total EU	241 627	311 249	



Share of total EU imports from Ukraine Oct. 23-Mar*. 24

*Imports for March 2024 from TAXUD Surveillance (provisional) Source: COMEXT and TAXUD Surveillance



Ukrainian exports



Marketing year: October- September Source: GTA, ITC and Ukrainian customs.



NOTE: The quantity of Ukrainian sugar imported in the EU and then re-exported to third countries is not available. Source: GTA, ITC, Ukrainian customs. European Commission

Thank you

