









Africa-EU trade in agriculture products – setting the scene

Anders Aeroe, Director, Division of Enterprises and Institutions, International Trade Centre (ITC)



A Poll

What is the share of total exports from Africa that goes to the EU?

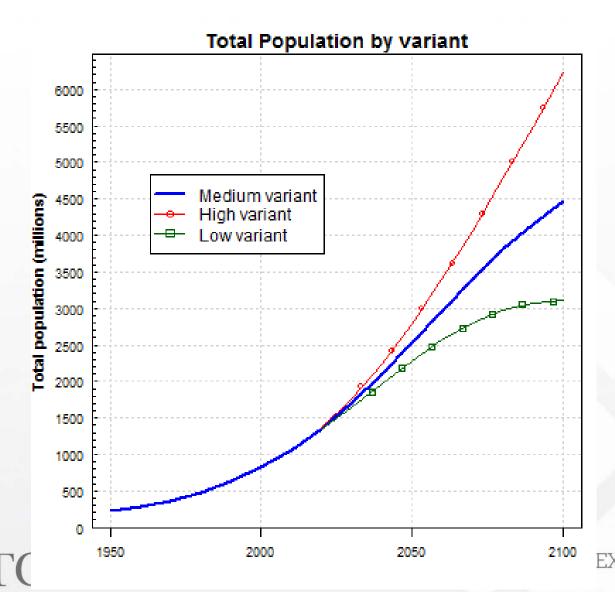
- Less than 20%
- 20%-30%
- 30%-40%
- More than 40%



Population Growth, Urbanization and Structural Change in Africa



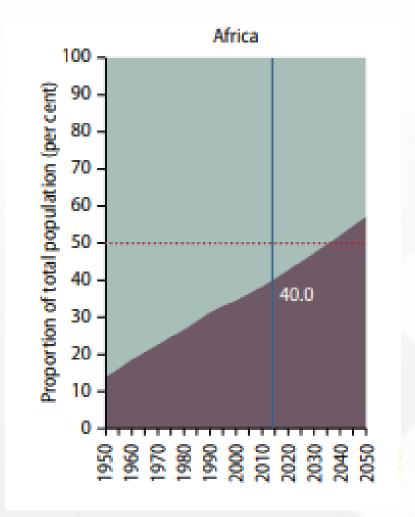
Total Population Africa 1950-2100





FOR GOOD

Africa: Urban and Rural Population as Proportion of Total Population, 1950–2050



Legend:

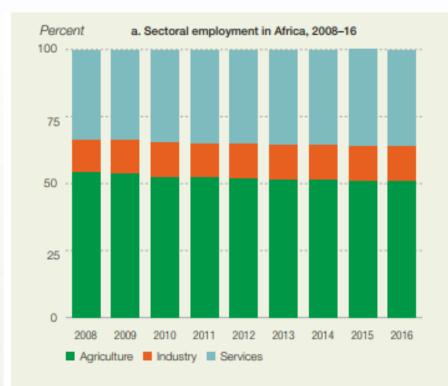
Purple: Urban

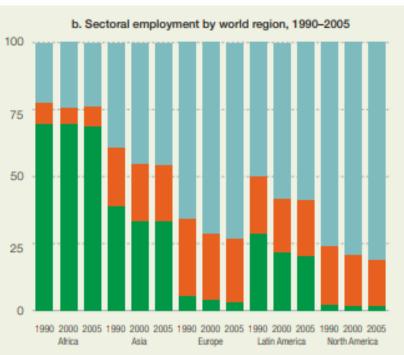
Blue: Rural



FOR GOOD

Sectoral Employment Shares in Africa & Other World Regions





Source: AfDB statistics.

Note: Industry includes extractives.



African Agricultural Production and Trade



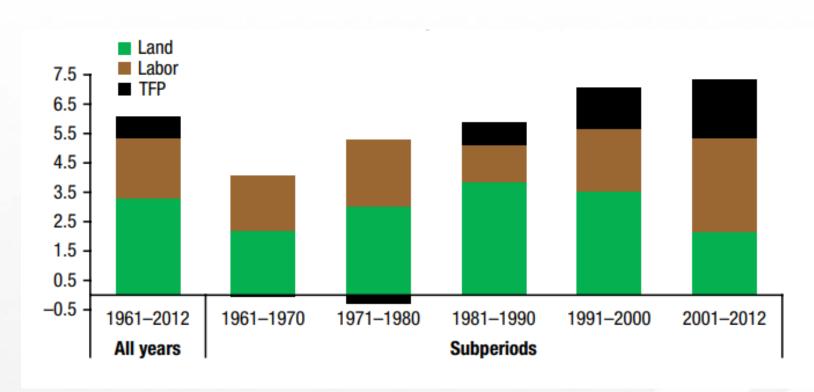
Quick Facts About African Agriculture

- 1. Agriculture provides around 50% of total employment in Africa
- 2. The average African farmer is 60 years old while 60 percent of SSA's population is under 24 years old
- 3. Approximately half of the farmers are women
- 4. The average African farm size is 2.4 hectares
- 5. Small plots and low productivity have lead to poverty. About three quarters of the African population live of less than \$2, half of the population of less than \$1.25 per day. People in rural areas are more often struck by poverty.
- 6. The poorest 20 per cent of the population benefit most from agricultural GDP growth.





Africa's Agricultural Productivity Growth Rate (%)



Source: IFPRI Agricultural Productivity in Africa: Trends, Patterns, and Determinants



African Agricultural Production Trends

- 1. Cereal production has increased by 125%, yields by 32%, and cultivated land by 70% in 30 years
- 2. In the last 30 years, productivity per agricultural worker has increased by a factor of 1.6 in Africa, and by a factor of 2.5 in Asia
- 3. Large agricultural productivity gap between African countries. The most productive African countries are around 10 times more productive than the least productive (for maize and cassava)
- 4. Agricultural production in Africa has not kept pace with population growth
- 5. Climate variations and water access severely influence the performance of the agricultural sector

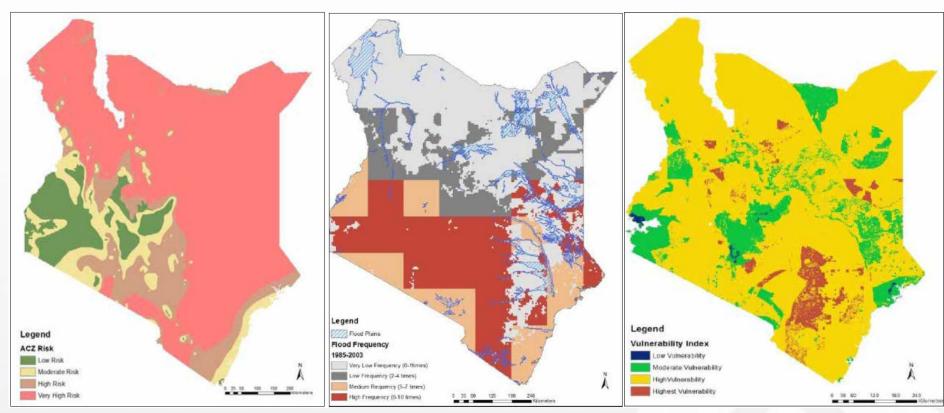


Climate Change Risks Impact Agriculture

Climate change risk for agro-climatic zones

Flood frequency

Vulnerability





Africa's Overall Trade with the EU

Europe is overall Africa's largest export market. 35% of total exports from Africa go to the EU: food & beverages, manufacturers and raw materials

Most African countries have duty-free and quota-free access to the EU markets

African exports to the EU are regulated by five trade agreements:

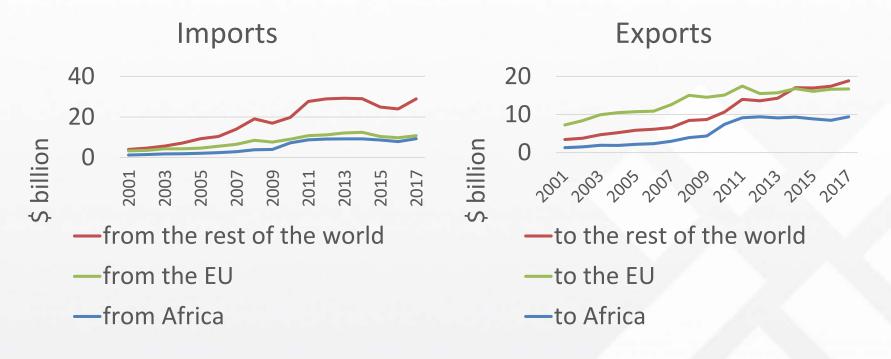
- 1) Economic Partnership Agreements (EPAs): 12 SSA countries
- 2) Everything-But-Arms (EBA): 32 LDCs
- 3) Trade Agreements with North Africa: 4 North African countries
- 4) Generalised Scheme of Preferences Plus (GSP+): 1 country
- 5) Generalised Scheme of Preferences (GSP): 2 countries

Source: European Commission: EU trade policy and Africa's exports, Dec. 2017



Evolution of Africa's Agro-food Trade

- ✓ The growth of Africa's agro-food imports has outpaced the growth of its exports
- ✓ With trade with the Rest of the World surging, the EU has lost its position
 as the main destination market for Africa's agro-food exports





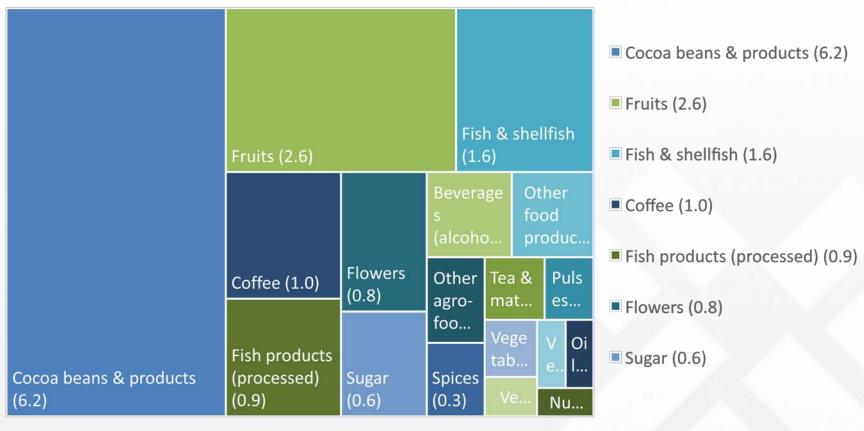
Africa's Trade Balance in Agro-food



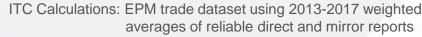
- ✓ With imports growing faster than exports, the trade deficit has widened, turning Africa into a net importer of agro-food products
- ✓ While Africa has a surplus in agro-food trade with the EU, it runs a \$10 billion deficit with the Rest of the World.



Africa's Agro-food Exports to the EU, by Sector

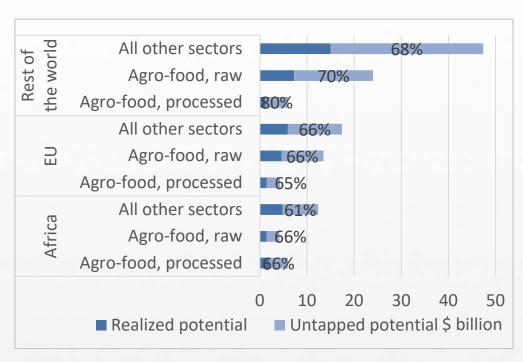








Untapped potential in agro-food, by partner region and subsector



^{*}Percentages correspond to the share of untapped in total export potential

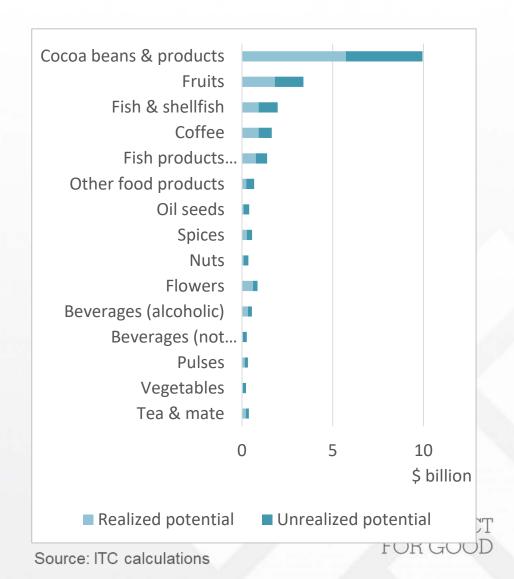
Source: ITC calculations



- ✓ ITC estimates an <u>additional \$40</u> <u>billion in agro-food exports</u> to be possible <u>by 2022</u>, should growth develop in line with forecasts and market frictions be fully removed.
- √ \$28 billion of these additional exports could be realized in commodities, but \$12 billion would be possible in processed and value-added agro-food products, like cocoa paste and butter (HS 180310 & 180400) or prepared tunas (HS 160414).
- ✓ In fact, relative to the size of the sector, export growth opportunities are highest in valueadded products, especially in markets other than the EU.

Top African agro-food sectors with untapped potential to the EU

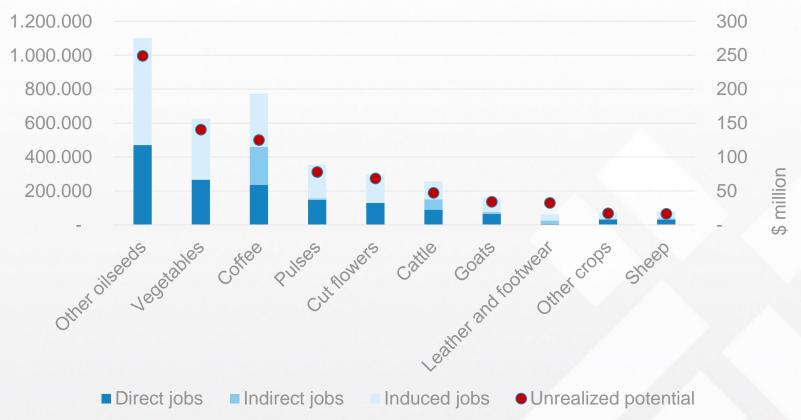
- ✓ Cocoa beans & products, currently already the largest export sector to the EU, offers another \$4.2 billion in room for export growth.
- ✓ Other sectors, including beverages, oil seeds, vegetables and nuts have shares of unrealized potential > 70%, indicating that stepping up production capacities and removing market frictions could significantly boost export growth.





Export Potential and Job Creation in Ethiopia

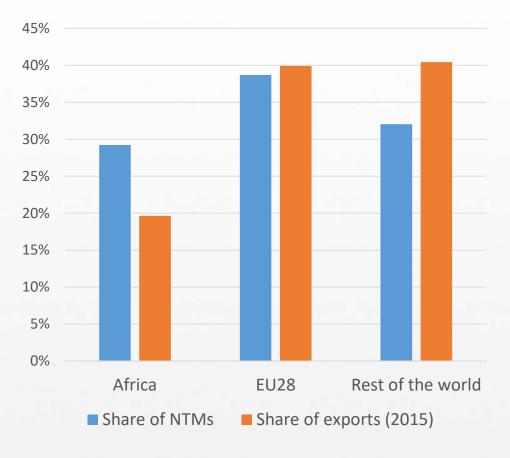
✓ <u>In Ethiopia 3.9 million jobs</u> (1.6 million jobs for women) <u>could be created</u> if the country fully realized its export potential of \$800 million across agro-food sectors.







Exporting to EU Generates Comparatively Less Obstacles than Exporting to Africa



- African surveyed countries exported around 20% of their value within Africa.
- At the same time, it was the source of 29% of the NTMs
- When exporting from Africa to EU, 40% of the trade is related to 39% of the NTMs



Thank You

