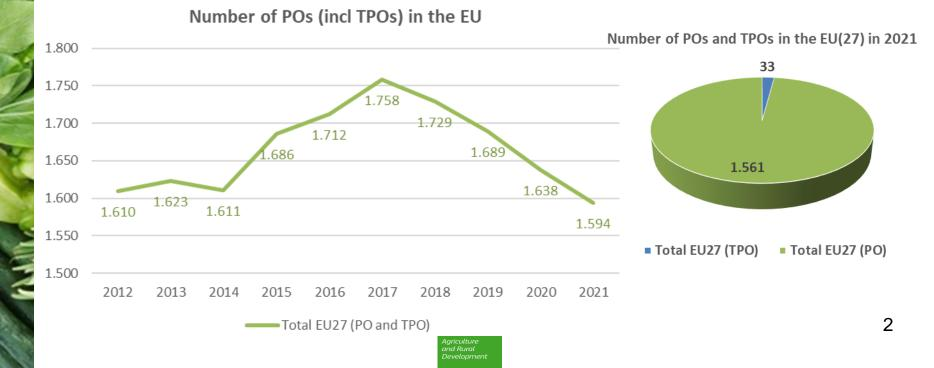




January 2023



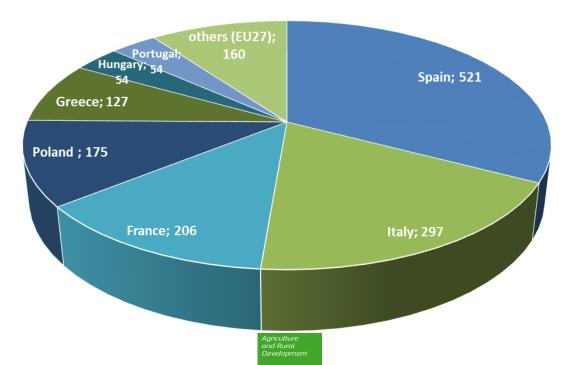
Producer Organisations - National and Transnational (1)





Producer Organisations - National and Transnational (2)

Number of POs (incl TPOs) in the EU(27) in 2021

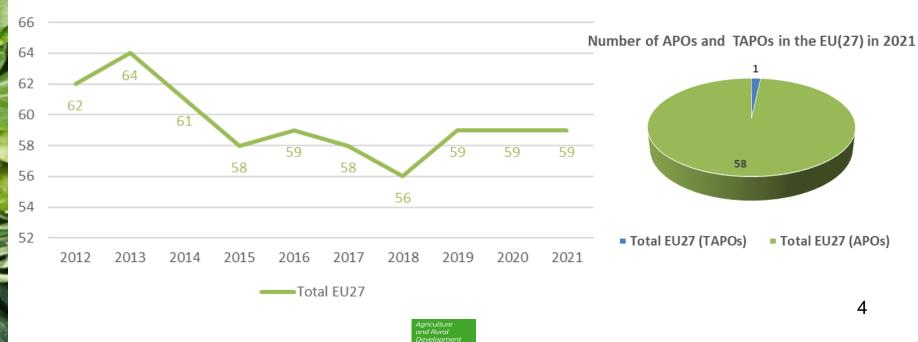


3



Associations of Producer Organisations (1)

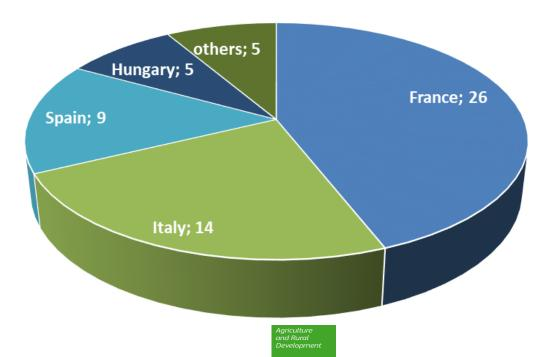
Number of APOs (incl TAPOs) in the EU





Associations of Producer Organisations (2)

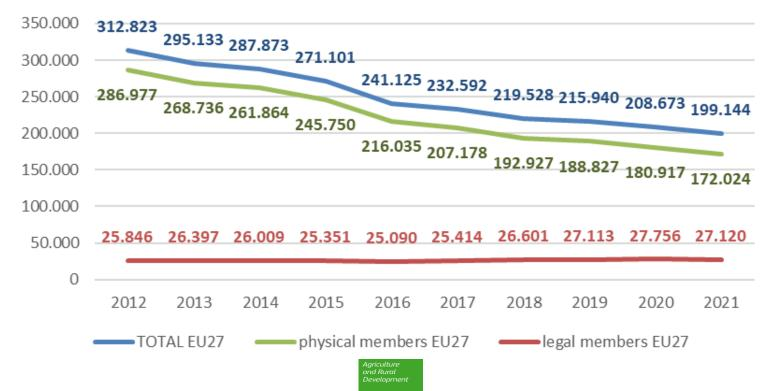
Number of APOs (incl TAPOs) in the EU(27) in 2020



5



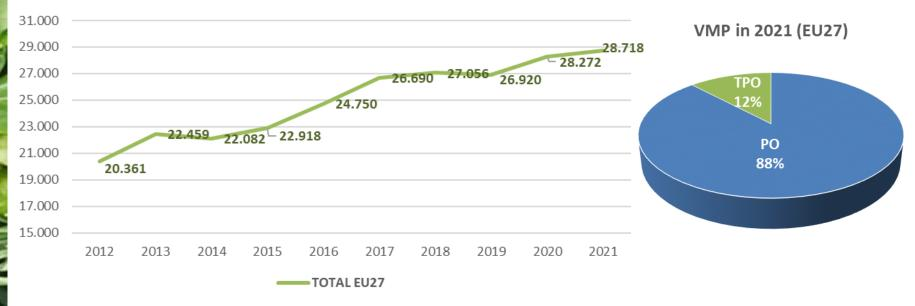
(T)POs membership evolution





Value of marketed production (1)

Value of marketed production (POs and TPOs) in € Mio

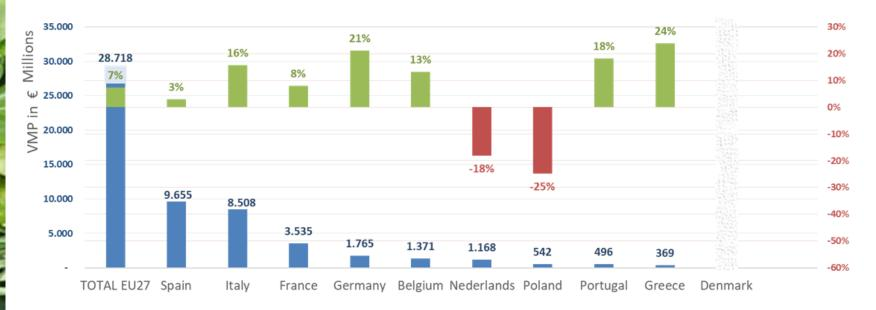






Value of marketed production (2)

VMP per MS : 2021 and 2021 vs average 2016-20

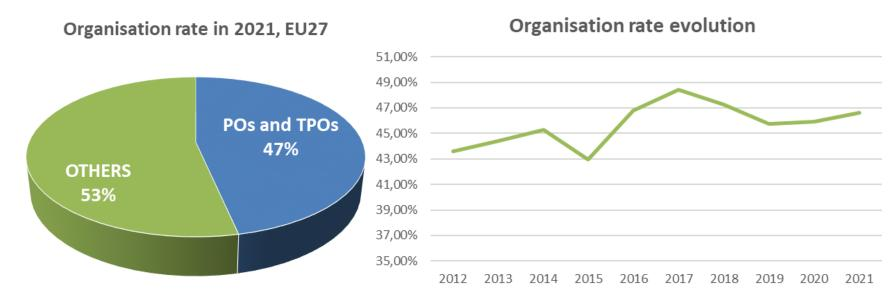


Source: MSs Annual Reports, Tables 2.1 and 2.2 (value of production marketed for fresh consumption and marketed/used for processing)

Agriculture and Rural Development



Value of marketed production (3)

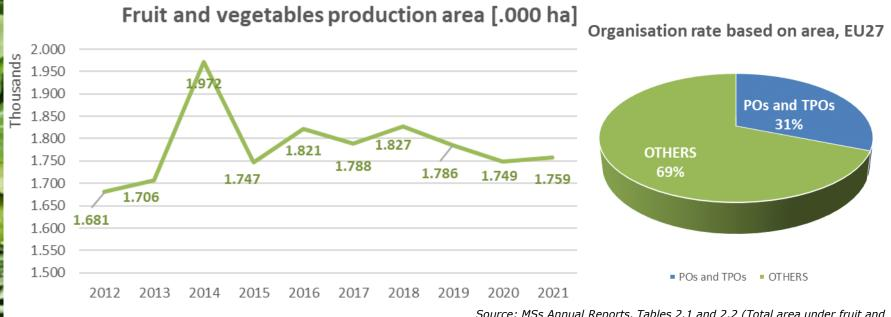


TOTAL EU27

Source: MSs Annual Reports, Tables 2.1 and 2.2 (value of production marketed for fresh consumption and marketed/used for processing) Eurostat Economic accounts for agriculture, values at current prices. Fresh vegetables + Fresh fruit + citrus fruit + tropical fruit + dessert grapes.



Fruit and vegetable production area



Agriculture and Rural

Source: MSs Annual Reports, Tables 2.1 and 2.2 (Total area under fruit and vegetables production (ha)(excluding mushrooms))

Eurostat Agricultural production fresh vegetables incl. melons and strawperries + fruits, berries and nuts (excluding citrus fruits, grapes and strawberries)+ citrus fruit + grapes for table use + grapes for raisins.

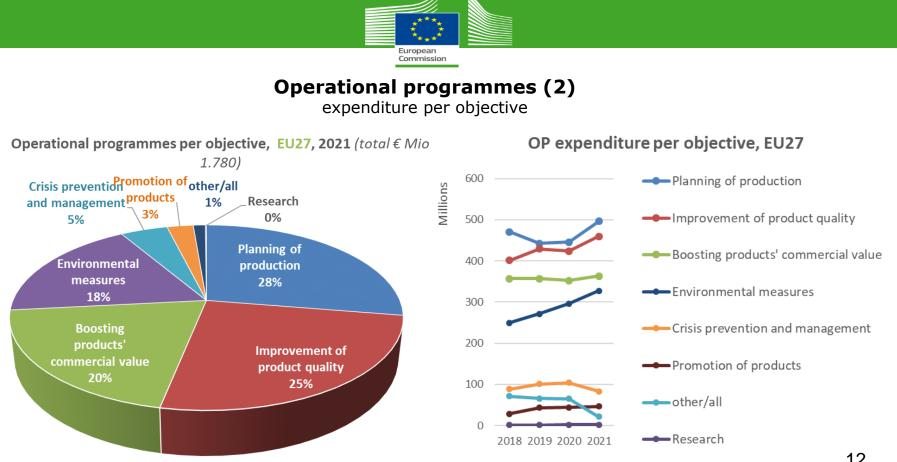


Operational programmes (1)

Total OP expenditure per MS: 2021 and 2021 vs average 2016-20



11



Agriculture and Rural

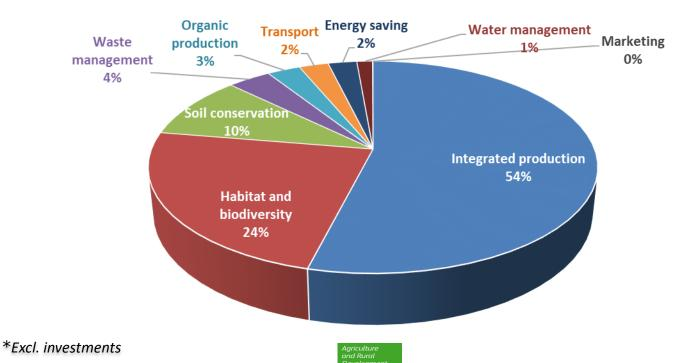






Operational programmes (4)

Environmental measures*, EU27, 2021 (€ Mio 203.4)





Operational programmes (5) Crisis prevention and management, EU27, 2021 (€ Mio 60) Setting-up **Replenishment of** Green-harvesting mutual funds mutual funds Non-harvesting 0,1% 1.0% 1,9% 3,7% Replanting of orchards 0,1% Warket withdrawal, other Coaching 10,2% 0,0% Market withdrawal, Harvest insurance free distribution 24,1% 58,7%

Agriculture and Rural Development



European Commission