

AGRI-FOOD TRADE STATISTICAL FACTSHEET

European Union - ACP - Caribbean Countries

Notes to the reader:

The data used in this factsheet were provided by ISDB and extracted from the **COMEXT-EUROSTAT** database unless otherwise indicated, in statistical regime IV.

"EU" refers to the European Union at 27 members (after the withdrawal of the UK) for all years indicated.

"Agri-food products" refers to the WTO definition of agricultural products and includes the chapters 1-24 (excluding fish and fish products) of the Harmonised System, and a number of headings in chapters 33, 35, 38, 41, 43 and 51-53. The aggregate of EU Agri-food trade does not contain tariff codes CN 3302.10.40 and CN 3302.10.90 (some odoriferous substances which are regarded as industrial products).

The details of the **product categories** referred to in this factsheet are available on: https://ec.europa.eu/info/sites/info/files/food-farming-fisheries/farming/documents/agrifood-product-classes-details_en.pdf

More trade statistics including main economic indicators, GDP by sector, trade in goods and trade in commercial services are provided by the EU Commission Directorate-General for Trade on their website: http://ec.europa.eu/trade/policy/countries-and-regions/statistics/

Extraction date: 17-03-2020

Tak	ble of Contents	pg
1.	Selection of indicators	
	- Trade indicators	2
2.	Structure of EU Agri-food trade with ACP - Caribbean Countries, 2009 - 2019	3
3.	EU Agri-food EXPORTS to ACP - Caribbean Countries by product category	
	- Top EU Agri-food exports in 2019	4
	- Evolution of 20 top EU Agri-food exports, 2015 - 2019	4
	- Evolution of EU Agri-food exports, 2015 - 2019	5
4.	EU Agri-food IMPORTS from ACP - Caribbean Countries by product category	
	- Top EU Agri-food imports in 2019	6
	- Evolution of 20 top EU Agri-food imports, 2015 - 2019	6
	- Evolution of EU Agri-food imports, 2015 - 2019	7
5.	EU Agri-food trade with ACP - Caribbean Countries by HS chapters	
	- Evolution of EU Agri-food exports, 2015 - 2019	8
	- Evolution of EU Agri-food imports, 2015 - 2019	8

ACP - Caribbean Countries

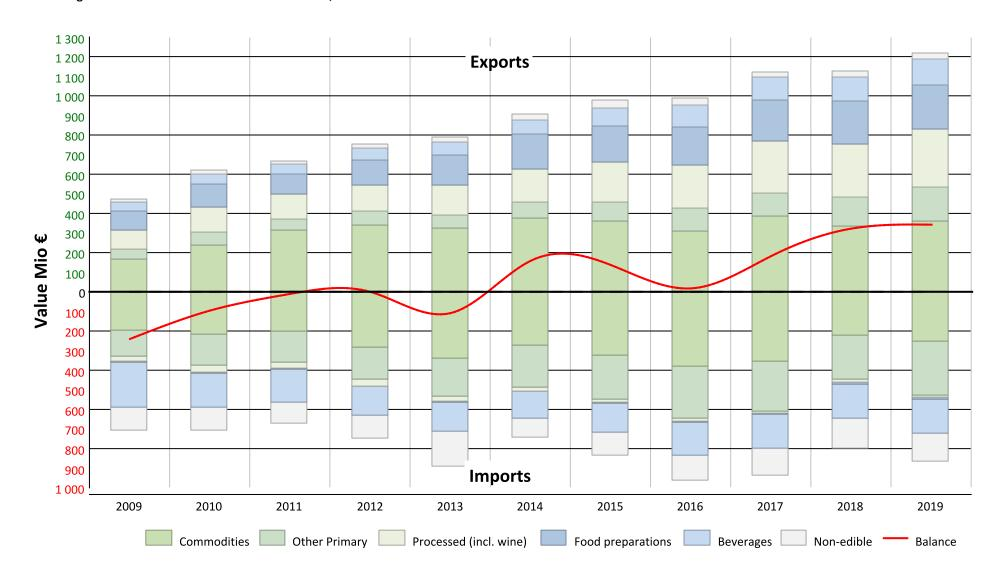
Antigua and Barbuda, Bahamas, Barbados, Belize, Cuba, Dominica, Dominican Republic, Grenada, Guyana, Haiti, Jamaica, St Kitts and Nevis, St Lucia, St Vincent, Surinam, Trinidad and Tobago

1. Selection of indicators

Trade indicators

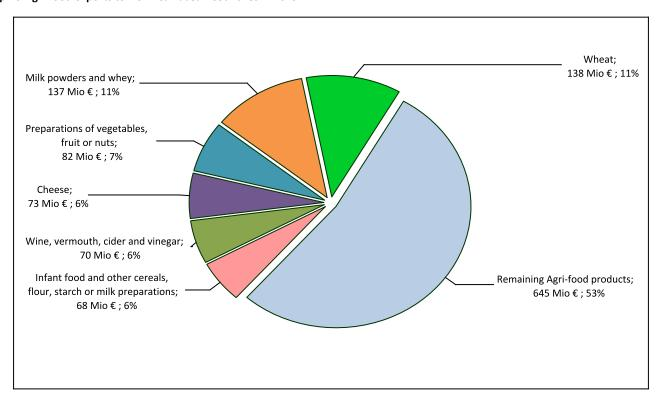
	Unit	Exports	Imports	Balance
EU27 Agri-food trade with ACP - Caribbean Countries				
Agri-food trade value	Mio €	1 213	868	345
- as share of EU27 total Agri-food trade	(%)	0.7	0.7	
- as share of EU27 total trade with ACP - Caribbean Countries	(%)	17.2	19.0	
% change 2018 - 2019		8.0	8.6	
Annual rate of change from 2009 - 2019	(%)	9.9	2.0	
EU27 total trade with ACP - Caribbean Countries				
Total trade value	Mio€	7 039	4 580	2 459
- as share of EU27 total trade	(%)	0.3	0.2	
EU27 world trade				
Total trade value	Mio€	2 132 015	1 934 944	197 071
Total Agri-food trade	Mio€	181 825	121 644	60 181
- as share of EU27 total trade	(%)	8.5	6.3	30.5

2. Structure of EU Agri-food trade with ACP - Caribbean Countries, 2009 - 2019



3. EU Agri-food EXPORTS to ACP - Caribbean Countries by product category

Top EU Agri-food exports to ACP - Caribbean Countries in 2019



Evolution of 20 top EU Agri-food exports to ACP - Caribbean Countries, 2015 - 2019

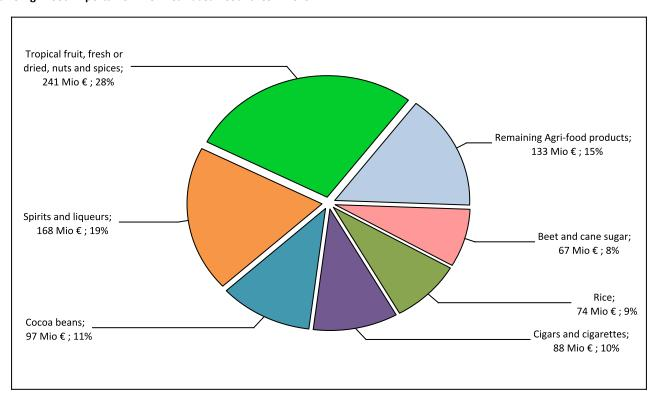
		Exports						
				Value Mio€			%	
		2015	2016	2017	2018	2019	Share in all Agri 2019	Change 2018-2019
1	Wheat	123	99	134	95	138	11.4	45.3
2	Milk powders and whey	144	123	158	136	137	11.3	0.7
3	Preparations of vegetables, fruit or nuts	53	64	74	75	82	6.8	9.3
4	Cheese	45	50	66	65	73	6.0	12.3
5	Wine, vermouth, cider and vinegar	56	56	60	66	70	5.8	6.1
6	Infant food and other cereals, flour, starch or milk preparations	62	63	69	70	68	5.6	-2.9
7	Vegetables, fresh, chilled and dried	44	48	48	58	63	5.2	8.6
8	Food preparations, not specified	46	56	51	57	60	4.9	5.3
9	Spirits and liqueurs	42	46	50	50	51	4.2	2.0
10	Beer	19	31	32	37	46	3.8	24.3
11	Meat preparations	26	26	29	34	43	3.5	26.5
12	Poultry meat, fresh, chilled and frozen	3	13	11	17	35	2.9	105.9
13	Pet food	30	29	29	30	35	2.9	16.7
14	Pasta, pastry, biscuits and bread	23	23	29	31	29	2.4	-6.5
15	Malt	44	30	27	28	28	2.3	0.0
16	Waters and soft drinks	23	25	25	26	27	2.2	3.8
17	Fresh milk and cream, buttermilk and yoghurt	12	13	18	26	25	2.1	-3.8
18	Vegetable oils other than palm & olive oils	20	21	20	22	19	1.6	-13.6
19	Chocolate, confectionery and ice cream	13	13	15	15	15	1.2	0.0
20	Soups and sauces	9	8	14	14	15	1.2	7.1
	Remaining Agri-food products	141	149	163	169	154	12.7	-8.9

Evolution of EU Agri-food exports to ACP - Caribbean Countries, 2015 - 2019

April round April		Exports									
Agrif roofs				Value Mio€				%			
April cultural load and freed products		2015	2016	2017	2018	2019		Change 2018-2019			
Commontities								8.0			
Company 1985 138 14.6 5.5											
								45.3			
Figure 2 and other products of the milling industry								-100.0			
Mark								0.0			
								33.3			
Somewhere								0.0			
Path is gain livered oils								0.0			
Vegetable oils other than neal na Grieve oils 20 21 20 22 19 1.6 -33.6											
. Obligates								0.0			
Description Company								-13.6			
Subara other than beef & Cane								-20.0			
Milk providers and where	Beet and cane sugar	1	1	5	15	0	0.0	-100.0			
Section Sect								0.0			
Gump Compact								0.7			
Cocop paste and powder								-100.0			
Agricultural isommodities, not specified Other primary Other pri	Cocoa beans						0.0				
State primary State Stat								0.0			
- Live animals											
Booine meat, fresh, chilled and frozen								17.9			
Ports meat, fresh, chilled and frozen Poutry meat, fresh, chilled and frozen Poutry meat, fresh, chilled and frozen Sheep and goot meat, fresh, chilled and frozen Offat animal fast and other meast, fresh, chilled and frozen Offat animal fast and other meast, fresh, chilled and frozen Fresh milk and cream, buttermilk and yoghurt Fresh or fresh or direid, and direid Vegetables, fresh, chilled and direid Fresh, fresh or direid, excl. citrus & tropical fruit Frozense flow, fresh or direid, nuts and spices Frozense flow, fresh or direid, nuts and spices Frozense flow, fresh or direid, nuts and spices Fresh, chilled and direid Macelleneus seeds and hou cones Agricultural primary food products, not specified Meat preparations Frozense flow, them) Cheese Agricultural primary food products, not specified Meat preparations Lolive oil Meat preparations Lolive oil Meat preparations Lolive oil Meat preparations Frozense flow, them) Preparations of vegetables, fruit or nuts So								300.0			
- Sheep and goat meat, fresh, chilled and frozen - Offal, animal fast and other meats, fresh, chilled and frozen - Offal animal fast and other meats, fresh, chilled and frozen - Fresh milk and cream, buttermilk and yoghurt - Fresh or dred, excl. citrus & tropical fruit - Fruit, fresh or dred, excl. citrus & tropical fruit - Citrus fruit - Gitrus fruit -		10	10	10	12	12	1.0	0.0			
- Office animal fats and other meats, fresh, chilled and frozen								105.9			
- Fresh milk and cream, buttermik and yoghurt - Fags and honey - 2 1 1 1 1 1 1 0.1 0.0 - Vezetables, fresh, chilled and dried - Fruit, fresh or dried, excl. citrus & tropical fruit - Citrus fruit - O 0 0 0 0 0 0 0 0 0 - Tropical fruit, fresh or dried, nuts and spices - 12 11 11 10 11 0.9 10.0 - Tropical fruit, fresh or dried, nuts and spices - Agricultural primary food products, not specified - Processed file, when the programment of the processes of								0.0			
- Eggs and honey											
Fruit Lices Fru								0.0			
- Citrus fruit - Tropical fruit, fresh or dried, nuts and spices 12 11 11 11 10 11 0.9 10.0 - Miscellaneous seeds and hon cones 4 5 5 5 7 5 0.4 -28.6 - Agricultural primary food products, not specified - Citrus fruit, fresh or dried, nuts and spices 4 5 5 5 7 5 0.4 -28.6 - Agricultural primary food products, not specified - Citrus fruit, fresh or dried, when 202 221 269 271 298 24.6 10.0 - Meat preparations 26 26 26 29 34 43 3.5 26.5 - Cheese 45 50 66 65 73 6.0 12.5 - Cheese 45 50 66 65 73 6.0 12.5 - Cheese 45 50 66 64 74 75 82 6.8 9.3 - Fruit pluces 5 7 16 11 13 11 13 11 18.5 - Fruit pluces 5 7 16 6 11 13 11 13 11 18.5 - Fruit pluces 5 7 16 6 11 13 11 18.5 - Fruit pluces 5 5 7 16 6 11 13 11 18.5 - Roasted coffee and tea 4 3 6 4 4 3 0.3 -25.6 - Roasted coffee and tea 4 3 6 4 4 3 0.3 -25.6 - Roasted coffee and tea 4 3 6 4 4 3 0.3 -25.6 - Roasted coffee and tea 5 8 194 209 220 223 18.4 1.4 - Chocolate, confectionery and ice cream 18 15 194 209 220 223 18.4 1.4 - Chocolate, confectionery and ice cream 13 13 13 15 15 15 1.2 0.0 - Inflant food and other cereals, flour, starch or milk preparations 5 2 63 69 70 68 5.6 - 2.5 - Soups and sauces 9 8 14 14 15 1.2 7.7 - Coffee and tea extracts 1 2 2 2 1 1 0.1 500.6 - Pesta, pastry, biscuits and bread 23 27 29 30 35 2.9 16 Pesta, pastry, biscuits and bread 30 29 29 30 35 2.9 16 Pesta, pastry, biscuits and bread 44 37 28 33 30 2.5 - 2.5 - Petrod 48 28 29 29 30 35 2.9 16 Pesta, pastry, biscuits and bread 40 5 5 5 5 5 5 5 5 5 5 5 5 5 5 5 5 5 5		44	48	48	58	63	5.2	8.6			
- Tropical fruit, fresh or dried, nuts and spices								0.0			
- Miscellaneous seeds and hop cones 4 5 5 7 7 5 0.4 2-28.6 - Agricultural primary food products, not specified - Processed (Incl. wine) 202 221 269 271 298 24.6 10.0 - Meat preparations 26 26 29 34 43 3.5 26.5 - Cheese 45 50 66 65 73 6.0 12.5 - Cheese 45 50 66 66 77 3 6.0 12.5 - Olive oil 14 16 19 15 14 1.2 4.6 - Preparations of vegetables, fruit or nuts 53 64 74 75 82 6.8 9.9 - Fruit luices 5 7 7 16 11 13 1.1 18.5 - Fruit luices 5 7 7 16 11 13 1.1 18.5 - Roasted Coffee and tea 4 3 6 4 3 0.3 2.5 - Roasted Coffee and tea 4 3 6 4 3 0.3 2.5 - Roasted Coffee and tea 4 3 6 4 3 0.3 2.5 - Roasted Coffee and tea 4 3 6 4 3 0.3 2.5 - Road preparations and beverages 277 304 325 340 355 29.3 4.4 - Chocolate, confectionery and ice cream 13 13 15 15 15 1.2 0.0 - Infant food and other cereals, flour, starch or milk preparations 62 63 69 70 68 5.6 2.5 - Pasta, pastry, biscuits and bread 23 23 23 29 31 2.9 2.4 6.5 - Soups and sauces 9 8 11 1 11 5 1.2 7.7 - Coffee and tea extracts 1 2 2 2 2 1 1 0.1 500 - Food preparations, flour, starch or milk preparations 23 25 25 25 25 25 25 26 27 2.2 3 3.8 - Beer 19 9 9 8 8 14 14 15 1.2 7.7 - Coffee and tea extracts 1 2 2 2 2 1 1 0.1 500 - Food preparations, flour, starch or milk preparations 62 63 69 70 68 5.6 2.5 - Pasta, pastry, biscuits and bread 23 23 23 29 31 2.9 2.4 6.5 - Soups and sauces 9 8 11 1 115 121 133 11.0 9.5 - Food preparations, flour, starch or milk preparations 62 65 51 57 60 4.9 53.5 - Pet food 9 30 29 29 30 35 2.9 16.7 - Revertages 9 9 9 8 8 14 14 15 1.2 7.7 - Coffee and tea extracts 1 2 2 2 2 1 1 0.1 500 - Food preparations, flour, starch or milk preparations 62 65 6 6 6 9 8 8 0.7 0.0 - Food preparations, flour, starch or milk preparations 62 6 6 9 8 8 0.7 0.0 - Revertages 9 9 9 8 8 8 0.7 0.0 - Revertages 9 9 9 8 8 8 0.7 0.0 - Revertages 9 9 9 9 8 8 8 0.7 0.0 - Revertages 9 9 9 9 8 8 8 0.7 0.0 - Revertages 9 9 9 9 8 8 8 0.7 0.0 - Revertages 9 9 9 9 8 8 8 0.7 0.0 - Revertages 9 9 9 9 8 8 8 0.7 0.								40.0			
Processed (Incl. wine) 202 221 269 271 298 24.6 10.1											
Meat preparations 26 26 29 34 43 3.5 26.5 -Cheese 45 50 66 65 73 6.0 12.5 -Cheese 45 50 66 65 73 6.0 12.5 -Preparations of vegetables, fruit or nuts 14 16 19 15 14 1.2 46.5 -Preparations of vegetables, fruit or nuts 53 64 74 75 82 6.8 9.3 -Preparations of vegetables, fruit or nuts 53 64 74 75 82 6.8 9.3 -Preparations of vegetables, fruit or nuts 55 7 16 11 13 1.1 18.1 -Wine, vermouth, cider and vinegar 56 56 60 66 70 5.8 6.1 -Roasted coffee and tea 4 3 6 4 3 0.3 2-5.0 -Preparations and beverages 277 304 325 340 355 29.3 4.4 -Food preparations and beverages 277 304 325 340 355 29.3 4.4 -Food preparations 185 194 209 220 223 18.4 1.4 -Food preparations 185 194 209 220 223 18.4 1.4 -Food preparations 185 194 209 20 223 18.4 1.4 -Food preparations 13 13 15 15 15 15 12 0.0 -Pasta, pastry, biscuits and bread 23 23 29 31 29 2.4 6.6 -Soups and sauces 9 8 14 14 15 1.2 7.1 -Food preparations, not specified 46 56 51 57 60 49 5.5 -Pet food 30 29 29 30 35 29 16.7 -Pet food 30 29 29 30 35 29 16.7 -Pet food 30 29 29 30 35 29 16.7 -Pet food 30 29 29 30 35 29 16.7 -Pet food 30 30 30 30 30 30 30 3		7		<u> </u>	,		0.4	20.0			
- Cheese	- Processed (incl. wine)	202	221	269	271	298	24.6	10.0			
- Olive oil								26.5			
Frequency Freq											
Fruit Juices 5 7 16 11 13 1.1 18.2 Wine, vermouth, cider and vinegar 56 56 60 66 70 5.8 6.1 Roasted Coffee and tea 4 3 0.3 -25.5 56 60 66 70 5.8 6.1 Roasted Coffee and tea 4 3 0.3 -25.5 56 60 66 70 5.8 6.1 Roasted Coffee and tea 4 3 0.3 -25.5 56 60 60 66 70 5.8 6.1 Roasted Coffee and tea 4 3 0.3 -25.5 56 60 60 66 70 5.8 6.1 Roasted Coffee and tea 4 3 0.3 -25.5 56 60 60 66 70 5.8 6.1 Roasted Coffee and tea 6 4 3 0.3 -25.5 56 60 60 66 70 6.8 5.5 29.3 44 5.1 Roasted Coffee and tea 6 70 60 70 60 8 5.5 29.3 44 5.1 Roasted Coffee and tea 6 70 70 60 8 5.6 -2.9 50 70 60 8 5.6 -2.9 50 70 60 8 5.6 -2.9 50 70 60 8 5.6 -2.9 50 70 60 8 5.6 -2.9 50 70 60 8 5.6 -2.9 50 70 60 8 5.6 -2.9 50 70 60 8 5.6 -2.9 50 70 60 8 5.6 -2.9 50 70 60 70 60 70 60 70 70 60 70 70 70 70 70 70 70 70 70 70 70 70 70								9.3			
Road preparations and beverages 277 304 325 340 355 29.3 4.4	Fruit juices		7	16				18.2			
Food preparations and beverages 277 304 325 340 355 29.3 4.4 -Food preparations 185 194 209 220 223 18.4 1.4 -Chocolate, confectionery and ice cream 13 13 15 15 15 1.2 0.0 -Infant food and other cereals, flour, starch or milk preparations 62 63 69 70 68 5.6 2.5 -Pasta, pastry, biscuits and bread 23 23 29 31 29 2.4 -5.5 -Soups and sauces 9 8 14 14 15 1.2 7.1 -Coffee and tea extracts 1 2 2 2 2 1 0.1 -5.00 -Food preparations, not specified 46 56 51 57 60 4.9 5.3 -Pet food 30 29 29 30 35 2.9 16.7 -Beverages 93 111 115 121 133 11.0 9.5 -Beverages 93 111 115 121 133 11.0 9.5 -Waters and soft drinks 23 25 25 26 27 2.2 3.8 -Spirits and liqueurs 42 46 50 50 51 4.2 2.0 -Odoriferous substances 9 9 8 8 0.7 0.0 -Odoriferous substances 9 9 8 8 0.7 0.0 -Raw hides, skins and furskins 0 0 0 0 0.0 -Non-edible 41 37 28 33 30 2.5 -9.1 -Raw hides, skins and furskins 0 0 0 0 0.0 -Wool and slik 0 0 0 0 0 -Cotton, flax and hemp, and plaiting materials 1 1 1 1 1 1 0 0.0 -Raw tobacco 3 3 3 4 4 0.3 0.0 -Raw tobacco 3 3 3 3 4 4 0.3 0.0 -Raw tobacco 3 3 3 3 4 4 0.3 0.0 -Raw tobacco 3 3 3 2 1 1 0 0.0 0.0 -Sugar alcohols 1 0 0 0 0 0 0.0 -Sugar alcohols 1 0 0 0 0 0 0.0 -Sugar alcohols 1 0 0 0 0 0 0.0 -Row tobacco 3 3 3 3 2 2 3 3 0.3 0.0 -Sugar alcohols 1 0 0 0 0 0 0 -Sugar alcohols 1 0 0 0 0 0 0 -Sugar alcohols 1 0 0 0 0 0 0 -Sugar alcohols 1 0 0 0 0 0 0 -Sugar alcohols 1 0 0 0 0 0 0 -Sugar alcohols 1 0 0 0 0 0 -Sugar alcohols 1 0 0 0 0 0 0 -Sugar alcohols				60	66	70	5.8	6.1			
Food preparations 185 194 209 220 223 18.4 1.4 - Chocolate, confectionery and ice cream 13 13 15 15 15 1.2 0.0 - Infant food and other cereals, flour, starch or milk preparations 62 63 69 70 68 5.6 2.5 - Pasta, pastry, biscuits and bread 23 23 29 31 29 2.4 -6.5 - Sough and sauces 9 8 14 14 15 1.2 7.3 - Coffee and tea extracts 1 2 2 2 2 1 0.1 -50.0 - Food preparations, not specified 46 56 51 57 60 4.9 5.3 - Pet food 30 29 29 30 35 2.9 16.7 - Pet grages 93 111 115 121 133 11.0 9.5 - Pet grages 93 111 115 121 133 11.0 9.5 - Severages 93 111 115 121 133 11.0 9.5 - Seer 19 31 32 37 46 3.8 24.3 - Spirits and liqueurs 42 46 50 50 51 4.2 2.6 - Odoriferous substances 9 9 9 8 8 0.7 0.0 - Non-edible 41 37 28 33 30 2.5 -9.1 - Non-edible 41 37 28 33 30 2.5 -9.1 - Non-edible animal products 1 1 1 0 0 0.0 - Wool and silk 0 0 0 0 0 0 - Cut flowers and plaiting materials 0 0 0 0 0 0 - Cut flowers and cigarettes 9 6 6 9 8 0.7 -11.1 - Fatty acids and waxes 3 1 2 1 1 0 0 0 - Essential oils 1 2 1 3 2 0.2 -33.5 - Ethanol 1 0 0 0 0 0 - Cassein, other albuminoidal substances and modified starches 2 2 2 3 3 0.3 -25.5 - Non-edible, not specified 15 17 9 4 3 0.3 -25.5 - Non-edible, not specified 15 17 9 4 3 0.3 -25.5 - Non-edible, not specified 15 17 9 4 3 0.3 -25.5 - Rewind 1 1 1 1 1 1 1 0.1 0.0 - Rewind 1 1 0 0 0 0 0 0 0 - Rewind 1 0 0 0 0 0 0 0 - Rewind 1 0 0 0 0 0 0 0 0 - Rewind 1 0 0 0 0 0 0 0 0 - Rewind 1 0 0 0 0 0 0 0 - Rewind 1 0 0 0 0 0 0 0 0								-25.0			
- Chocolate, confectionery and ice cream - Infant food and other cereals, flour, starch or milk preparations - 23 23 29 31 29 2.4 - 6.5 - Soups and sauces - Soups and sauces - Soups and sauces - Soups and tea extracts - Coffee and tea extracts - Food preparations, not specified - Food preparatio											
- Infant food and other cereals, flour, starch or milk preparations 62 63 69 70 68 5.6 -2.9 - Pasta, pastry, biscuits and bread 23 23 23 29 31 29 2.4 -6.5 - Soups and sauces 9 8 14 14 14 15 1.2 7.3 - Coffee and tea extracts 1 2 2 2 2 1 0.1 -50.0 - Food preparations, not specified 46 56 51 57 60 4.9 5.3 - Pet food 30 29 29 30 35 2.9 16.7 - Beverages 93 111 115 121 133 11.0 9.5 - Waters and soft drinks 23 25 25 26 27 2.2 3.8 - Beer 19 31 32 37 46 3.8 24.3 - Spirits and liqueurs 42 46 50 50 50 51 4.2 2.0 - Odoriferous substances 9 9 9 9 8 8 8 0.7 0.0 Non-edible 41 37 28 33 30 2.5 -9.1 - Raw hides, skins and furskins 0 0 0 0 0 0 0.0 - Non-edible animal products 1 1 1 1 0 0 0 0.0 - Non-edible animal products 1 1 1 1 1 1 1 1 0.1 0.0 - Wool and silk - Cotton, flax and hemp, and plaiting materials 0 0 0 0 0 0 0 0.0 - Cut flowers and plants 1 1 1 1 1 1 1 1 0.1 0.0 - Cutton, flax and hemp, and plaiting materials 9 6 6 6 9 8 0.7 -11.1 - Fatty acids and waxes 3 1 2 1 1 0.1 0.0 - Raw hobacco 3 3 3 7 7 0.8 0.0 - Cigars and cigarettes 9 6 6 6 9 8 0.7 -11.1 - Fatty acids and waxes 3 1 2 1 1 0 0 0.0 -1000 - Essential oils 1 2 1 3 2 0.2 -33.3 - Casein, other albuminoidal substances and modified starches 2 2 2 2 3 3 3 0.3 0.3 -25.0 - Non-edible, not specified 15 17 9 4 3 0.3 -25.0								0.0			
- Soups and sauces 9 8 14 14 15 1.2 7.3 - Coffee and tea extracts 1 2 2 2 2 1 0.1 -50.0 -50.0 -Food preparations, not specified 46 56 51 57 60 4.9 5.3 -Food preparations, not specified 30 29 29 30 35 2.9 16.7 -Food preparations, not specified 30 29 29 30 35 2.9 16.7 -Food severages 93 111 115 121 133 11.0 9.5 -Waters and soft drinks 23 25 25 26 27 2.2 3.8 -Food severage 19 31 32 37 46 3.8 24.3 -Food severage 19 31 32 37 46 3.8 24.3 -Food severage 19 31 32 37 46 3.8 24.3 -Food severage 19 31 32 37 46 3.8 24.3 -Food severage 19 9 9 9 8 8 8 0.7 0.0 -Food severage 19 9 9 9 8 8 8 0.7 0.0 -Food severage 19 9 9 9 9 9 9 8 8 8 0.7 0.0 -Food severage 19 9 9 9 9 9 9 9 9 9 9 9 9 9 9 9 9 9 9							i	-2.9			
Coffee and tea extracts Coffee and tea extracts Food preparations, not specified Food preparations, not specified Pet food Pet food Sood preparations, not specified Pet food Sood preparations, not specified Pet food Reverages Sood preparations, not specified Pet food Sood preparations, not specified Pet food Pet food Sood preparations, not specified Pet food Pet food Pet food Pet food Sood preparations, not specified Pet food Pet food Pet food Pet food Pet food Pet food Sood preparations, not specified								-6.5			
Food preparations, not specified 46 56 51 57 60 4.9 5.3 c. Pet food 30 29 29 30 35 2.9 16.7 c. Pet food 30 29 29 30 35 2.9 16.7 c. Pet food 30 29 29 30 35 2.9 16.7 c. Pet food 30 29 29 30 35 2.9 16.7 c. Pet food 30 29 29 30 35 2.9 16.7 c. Pet food 30 29 29 30 35 2.9 16.7 c. Pet food 30 29 29 30 35 2.9 16.7 c. Pet food 30 29 29 30 35 2.9 16.7 c. Pet food 30 29 29 30 35 2.9 16.7 c. Pet food 30 29 29 30 35 2.9 16.7 c. Pet food 30 29 29 30 35 2.9 16.7 c. Pet food 30 29 29 30 35 2.9 16.7 c. Pet food 30 29 29 30 35 2.9 10.7 c. Pet food 30 20 37 20 38 20 20 20 20 3.8 20 29 20 30 35 2.9 16.7 c. Pet food 30 29 29 30 35 2.9 10.7 c. Pet food 30 20 20 29 20 30 35 2.9 10.7 c. Pet food 30 20 20 20 20 20 20 20 20 20 20 20 20 20								7.1			
Pet food 30 29 29 30 35 2.9 16.7 Beverages 93 111 115 121 133 11.0 9.5 Waters and soft drinks 23 25 25 26 27 2.2 3.8 Spirits and liqueurs 19 31 32 37 46 3.8 24.3 Spirits and liqueurs 42 46 50 50 51 4.2 2.0 Odoriferous substances 9 9 9 9 8 8 8 0.7 0.0 Non-edible 41 37 28 33 30 2.5 -9.1 Raw hides, skins and furskins 0 0 0 0 0 0 0 0.0 Non-edible animal products 1 1 1 1 0 0 0 0.0 Wool and silk 0 0 0 0 0 0 0 0 0.0 Cut flowers and plants 1 1 1 1 1 1 1 0.1 0.0 Raw tobacco 3 3 3 3 4 4 0.3 0.0 Raw tobacco 3 3 3 3 7 7 7 0.8 0.0 Cigars and cigarettes 9 6 6 6 9 8 0.7 -11.1 Fatty acids and waxes 3 1 2 1 1 0 0.0 -100.0 Sugar alcohols 1 0 0 0 0 0 0 0 0 0.0 Ethanol 1 0 0 0 0 0 0 0 0.0 Casein, other albuminoidal substances and modified starches 2 2 2 2 3 3 3 0.3 0.5 -25.0 Non-edible, not specified 15 17 9 4 3 0.3 -25.0											
Beverages 93								16.7			
Beer							11.0	9.9			
Spirits and liqueurs								3.8			
Odoriferous substances 9 9 9 9 8 8 8 0.7 0.0 Non-edible 41 37 28 33 30 2.5 -9.1 - Non-edible 41 37 28 33 30 2.5 -9.1 - Raw hides, skins and furskins 0 0 0 0 0 0 0 0.0 Non-edible animal products 1 1 1 0 0 0 0.0 Non-edible animal products 1 1 1 1 0 0 0 0.0 Wool and silk 0 0 0 0 0 0 0 0 0 0 0 0 0 0 0 0 0 0 0								24.3			
Non-edible 41 37 28 33 30 2.5 -9.1 - Non-edible 41 37 28 33 30 2.5 -9.1 - Raw hides, skins and furskins 0 0 0 0 0 0 0 - Non-edible animal products 1 1 1 0 0 0 0 - Wool and silk 0								0.0			
- Non-edible 41 37 28 33 30 2.5 -9.1 Raw hides, skins and furskins 0								-9.1			
Non-edible animal products Wool and silk Cotton, flax and hemp, and plaiting materials Cut flowers and plants Cut flowers and plants Bulbs, roots and live plants Raw tobacco Cigars and cigarettes Cigars and cigarettes Fatty acids and waxes Fatty acids and waxes Fatty acids and waxes Essential oils Essential oils Essential oils Essential oils Casein, other albuminoidal substances and modified starches Casein, other albuminoidal substances and modified starches Sugar alcohols Casein, other albuminoidal substances and modified starches Casein, other albuminoidal substances and modified starches Condition of the cond	- Non-edible	41	37					-9.1			
Wool and silk Cotton, flax and hemp, and plaiting materials 0 0 0 0 0 0 0 0 0 0 0 0 0 0 0 0 0 0 0											
Cotton, flax and hemp, and plaiting materials 0 0 0 0 0 0 0 0 0 0 0 0 0 0 0 0 0 0 0		1	1	1	0		1				
Cut flowers and plants 1 1 1 1 1 0.1 0.0 Bulbs, roots and live plants 3 3 3 4 4 0.3 0.0 Raw tobacco 3 3 3 7 7 0.8 0.0 Cigars and cigarettes 9 6 6 9 8 0.7 -11.1 Fatty acids and waxes 3 1 2 1 1 0.1 0.0 Sugar alcohols 1 0 1 1 0 0.0 -100.0 Essential oils 1 2 1 3 2 0.2 -33.3 Ethanol 1 0 0 0 0 0 Casein, other albuminoidal substances and modified starches 2 2 2 3 3 0.3 0.0 Non-edible, not specified 15 17 9 4 3 0.3 -25.0		0	0	0	0						
Bulbs, roots and live plants 3 3 4 4 0.3 0.0 Raw tobacco 3 3 3 7 7 0.8 0.0 Cigars and cigarettes 9 6 6 9 8 0.7 -11.1 Fatty acids and waxes 3 1 2 1 1 0.1 0.0 Sugar alcohols 1 0 1 1 0 0.0 -100.0 Essential oils 1 2 1 3 2 0.2 -33.3 Ethanol 1 0 0 0 0 0 0 Casein, other albuminoidal substances and modified starches 2 2 2 3 3 0.3 0.5 Non-edible, not specified 15 17 9 4 3 0.3 -25.0								0.0			
Cigars and cigarettes 9 6 6 9 8 0.7 -11.1 Fatty acids and waxes 3 1 2 1 1 0.1 0.0 Sugar alcohols 1 0 1 1 0 0.0 -100.0 Essential oils 1 2 1 3 2 0.2 -33.3 Ethanol 1 0 0 0 0 0 Casein, other albuminoidal substances and modified starches 2 2 2 3 3 0.3 0.0 Non-edible, not specified 15 17 9 4 3 0.3 -25.0	Bulbs, roots and live plants	3	3	3			0.3	0.0			
Fatty acids and waxes 3 1 2 1 1 0.1 0.0 Sugar alcohols 1 0 1 1 0 0.0 -100.0 Essential oils 1 2 1 3 2 0.2 -33.3 Ethanol 1 0 0 0 0 0 Casein, other albuminoidal substances and modified starches 2 2 2 3 3 0.3 0.0 Non-edible, not specified 15 17 9 4 3 0.3 -25.0								0.0			
Sugar alcohols 1 0 1 1 0 0.0 -100.0 Essential oils 1 2 1 3 2 0.2 -33.3 Ethanol 1 0 0 0 0 0.0 Casein, other albuminoidal substances and modified starches 2 2 2 3 3 0.3 0.0 Non-edible, not specified 15 17 9 4 3 0.3 -25.0								-11.1			
Essential oils 1 2 1 3 2 0.2 -33.3 Ethanol 1 0 0 0 0 0.0 Casein, other albuminoidal substances and modified starches 2 2 2 3 3 0.3 0.0 Non-edible, not specified 15 17 9 4 3 0.3 -25.0								-100.0			
Ethanol 1 0 0 0 0 0.0 Casein, other albuminoidal substances and modified starches 2 2 2 3 3 0.3 0.0 Non-edible, not specified 15 17 9 4 3 0.3 -25.0							1	-33.3			
Non-edible, not specified 15 17 9 4 3 0.3 25.0	Ethanol	1									
								0.0			
Products non-attributable 1 1 0 0 0 0.0								-25.0			

4. EU Agri-food IMPORTS from ACP - Caribbean Countries by product category

Top EU Agri-food imports from ACP - Caribbean Countries in 2019



Evolution of 20 top EU Agri-food imports from ACP - Caribbean Countries, 2015 - 2019

		Imports							
				Value Mio€			%		
		2015	2016	2017	2018	2019	Share in all Agri 2019	Change 2018-2019	
1	Tropical fruit, fresh or dried, nuts and spices	185	223	208	192	241	27.8	25.5	
2	Spirits and liqueurs	142	164	164	168	168	19.4	0.0	
3	Cocoa beans	130	148	90	99	97	11.2	-2.0	
4	Cigars and cigarettes	72	84	92	85	88	10.1	3.5	
5	Rice	58	79	52	55	74	8.5	34.5	
6	Beet and cane sugar	111	140	205	54	67	7.7	24.1	
7	Raw tobacco	19	17	13	31	31	3.6	0.0	
8	Essential oils	18	19	24	32	19	2.2	-40.6	
9	Vegetables, fresh, chilled and dried	20	20	18	15	14	1.6	-6.7	
10	Eggs and honey	16	12	18	12	14	1.6	16.7	
11	Cocoa paste and powder	3	6	4	5	6	0.7	20.0	
12	Gums, resins and plant extracts	0	0	0	2	6	0.7	200.0	
13	Preparations of vegetables, fruit or nuts	5	4	4	4	5	0.6	25.0	
14	Fruit juices	9	9	9	8	5	0.6	-37.5	
15	Unroasted coffee, tea in bulk & mate	7	9	6	5	5	0.6	0.0	
16	Pet food	0	0	0	4	5	0.6	25.0	
17	Beer	4	4	4	3	3	0.3	0.0	
18	Soups and sauces	2	5	2	3	3	0.3	0.0	
19	Fruit, fresh or dried, excl. citrus & tropical fruit	4	3	3	2	2	0.2	0.0	
20	Food preparations, not specified	1	1	2	2	2	0.2	0.0	
	Remaining Agri-food products	30	18	18	17	13	1.5	-23.5	

Evolution of EU Agri-food imports from ACP - Caribbean Countries, 2015 - 2019

	Imports								
	2015	2016	Value Mio € 2017	2018	2019	Share in all	6 Change		
						Agri 2019	2018-2019		
Agri Food Agricultural food and feed products	838 565	966 660	936 623	799 463	868 539	100.0 62.1	8.6 16.4		
- Commodities	323	384	358	225	255	29.4	13.3		
Wheat	0	0		0					
Cereals, other than wheat and rice Rice	0 58	79	<u>0</u> 52	0 55	0 74	9.1	34.5		
Flours and other products of the milling industry	0	0	0	0	0	0.0	34.3		
Malt	0	0	0	0	0	0.0			
Starches, inulin & gluten Soyabeans	0	0	0	0	0	0.0			
- Oilseeds, other than soyabeans	0	0	0	0	0	0.0			
Palm & palm kernel oils	0	0	0	0	0	0.0			
Vegetable oils other than palm & olive oils Oilcakes	0 9	0	0	0	0	0.0			
- Other feed and feed ingredients	3	0	0	2	0	0.0	-100.0		
Beet and cane sugar	111	140	205	54	67	8.0	24.1		
Sugar, other than beet & cane Milk powders and whey	1	0	0	0	1	0.1	0.0		
Butter		0	U	0					
Gums, resins and plant extracts	0	0	0	2	6	0.7	200.0		
Unroasted coffee, tea in bulk & mate	130	9 148	6 90	5 99	5 97	0.7 13.1	-2.0		
Cocoa peans Cocoa paste and powder	3	148	90 4	5	6	0.7	20.0		
Agricultural commodities, not specified									
- Other primary	227	262	251	225 0	273	31.5	21.3		
Live animals Bovine meat, fresh, chilled and frozen	U	0	0	U	0	0.0			
Pork meat, fresh, chilled and frozen	0								
Poultry meat, fresh, chilled and frozen									
Sheep and goat meat, fresh, chilled and frozen Offal, animal fats and other meats, fresh, chilled and									
Fresh milk and cream, buttermilk and yoghurt			0	0	0	0.0			
Eggs and honey	16	12	18	12	14	1.7	16.7		
Vegetables, fresh, chilled and dried Fruit, fresh or dried, excl. citrus & tropical fruit	20	20 3	<u>18</u> 3	15 2	14 2	1.6 0.2	-6.7 0.0		
Citrus fruit	2	3	2	2	1	0.1	-50.0		
Tropical fruit, fresh or dried, nuts and spices	185	223	208	192	241	27.8	25.5		
Miscellaneous seeds and hop cones Agricultural primary food products, not specified	1	1	1	1	0	0.0	-100.0		
- Processed (incl. wine)	15	14	14	13	11	1.3	-15.4		
Meat preparations	0			0	0	0.0			
Cheese Olive oil	0	0	0	0	0	0.0			
Preparations of vegetables, fruit or nuts	5	4	4	4	5	0.6	25.0		
Fruit juices	9	9	9	8	5	0.6	-37.5		
Wine, vermouth, cider and vinegar Roasted coffee and tea	0	0	0	0	0	0.0			
Food preparations and beverages	153	177	175	182	184	21.2	1.1		
- Food preparations	5	7	6	10	11	1.3	10.0		
Chocolate, confectionery and ice cream Infant food and other cereals, flour, starch or milk	1 0	0	0	0	1 0	0.1			
- Pasta, pastry, biscuits and bread	1	1	1	1	1	0.1	0.0		
Soups and sauces	2	5	2	3	3	0.3	0.0		
Coffee and tea extracts Food preparations, not specified	0 1	0	<u> </u>	<u>0</u> 2	0 2	0.0	0.0		
Pet food	0	0	0	4	5	0.2	25.0		
- Beverages	148	169	170	172	173	19.9	0.6		
Waters and soft drinks Beer	2 4	1 4	<u>1</u> 4	3	1 3	0.1	0.0		
Spirits and liqueurs	142	164	164	168	168	19.4	0.0		
Odoriferous substances	0	0	0	0					
Non-edible - Non-edible	120 120	129 129	139 139	154 154	145 145	16.7 16.7	-5.8 -5.8		
- Raw hides, skins and furskins	1 1	0	0	0	0	0.0	-5.0		
Non-edible animal products	1	1	1	1	1	0.1	0.0		
Wool and silk Cotton, flax and hemp, and plaiting materials	1	0	0	1	1	0.1	0.0		
Cut flowers and plants	0	0	0	0	0	0.1	0.0		
Bulbs, roots and live plants	2	2	1	2	2	0.2	0.0		
Raw tobacco	19	17 84	13	31	31	4.3	0.0		
Cigars and cigarettes Fatty acids and waxes	72	1	92 1	85 1	88	11.6 0.1	3.5 0.0		
Sugar alcohols		0							
Essential oils	18	19 4	24	32	19	2.4	-40.6		
Ethanol Casein, other albuminoidal substances and modified	0	1	<u>6</u> 0	3	0	0.2	-33.3		
Non-edible, not specified	0		ŭ			0.0			
Products non-attributable		0							

5. EU Agri-food trade with ACP - Caribbean Countries by HS chapters

Evolution of EU Agri-food exports to ACP - Caribbean Countries, 2015 - 2019

		Exports						
				Value Mio €			9	%
		2015	2016	2017	2018	2019	Share in all Agri 2019	Change 2018-2019
	Agri Food	977	986	1 121	1 123	1 213	100.0	8.0
01	Live Animals	0	0	0	0	0	0.0	
02	Meat and edible meat offal	23	37	34	43	66	5.5	53.5
04	Dairy produce	212	199	254	241	248	20.4	2.9
05	Products of animal origin	1	1	1	1	1	0.1	0.0
06	Live trees and other plants	3	3	3	3	4	0.3	33.3
07	Edible vegetables, roots & tubers	44	48	48	58	63	5.2	8.6
08	Edible fruits & nuts	3	3	3	3	4	0.3	33.3
09	Coffee, tea, mate & spices	15	13	17	13	13	1.1	0.0
10	Cereals	124	101	136	96	139	11.7	44.8
11	Products of the milling industry	49	37	37	38	38	3.1	0.0
12	Oil seeds & oleaginous fruits	7	8	7	9	8	0.7	-11.1
13	Lacs, gums, resins & other veg. saps	5	7	2	3	2	0.2	-33.3
14	Vegetable products n.e.s.	0	0	0	0	0	0.0	
15	Animal or vegetable fats & oils	37	40	42	42	37	3.1	-11.9
16	Preparations of meat	22	20	23	28	38	3.1	35.7
17	Sugars & sugar confectionery	7	7	14	23	8	0.7	-65.2
18	Cocoa & cocoa preparations	8	9	10	11	11	0.9	0.0
19	Preps. of cereals, flour, starch, etc.	85	85	97	100	95	7.8	-5.0
20	Preps. of vegetables, fruits, nuts & plants	58	70	90	86	94	7.7	9.3
21	Miscellaneous edible preparations	58	68	69	75	79	6.5	5.3
22	Beverages, spirits & vinegar	140	157	167	179	194	16.0	8.4
23	Residues and waste from food industry	32	33	35	34	38	3.1	11.8
24	Tobacco & tobacco products	27	26	17	19	18	1.5	-5.3
	Other WTO products outside chapters 1-24	17	14	14	16	14	1.2	-12.5

Evolution of Agri-food imports from ACP - Caribbean Countries, 2015 - 2019

		Imports						
				Value Mio €	·		9	%
		2015	2016	2017	2018	2019	Share in all Agri 2019	Change 2018-2019
	Agri Food	838	966	936	799	868	100.0	8.6
01	Live Animals	0	0	0	0	0	0.0	
02	Meat and edible meat offal	0			0	0	0.0	
04	Dairy produce	16	12	18	12	14	1.6	16.7
05	Products of animal origin	1	1	1	1	1	0.1	0.0
06	Live trees and other plants	0	0	0	0	0	0.0	
07	Edible vegetables, roots & tubers	20	20	18	15	14	1.6	-6.7
08	Edible fruits & nuts	187	224	210	193	242	27.9	25.4
09	Coffee, tea, mate & spices	11	14	10	9	8	0.9	-11.1
10	Cereals	58	79	52	55	74	8.9	34.5
11	Products of the milling industry	0	0	0	0	0	0.0	
12	Oil seeds & oleaginous fruits	3	2	2	2	2	0.2	0.0
13	Lacs, gums, resins & other veg. saps	0	0	0	2	6	0.7	200.0
14	Vegetable products n.e.s.	0	0	0	0	0	0.0	
15	Animal or vegetable fats & oils	0	1	2	1	1	0.1	0.0
16	Preparations of meat	0			0	0	0.0	
17	Sugars & sugar confectionery	111	142	206	55	67	7.7	21.8
18	Cocoa & cocoa preparations	134	155	94	104	104	12.0	0.0
19	Preps. of cereals, flour, starch, etc.	1	1	1	1	1	0.1	0.0
20	Preps. of vegetables, fruits, nuts & plants	14	13	13	12	10	1.2	-16.7
21	Miscellaneous edible preparations	4	6	4	4	5	0.6	25.0
22	Beverages, spirits & vinegar	153	174	176	175	175	20.2	0.0
23	Residues and waste from food industry	13	0	0	7	5	0.6	-28.6
24	Tobacco & tobacco products	92	101	105	116	120	13.9	3.4
	Other WTO products outside chapters 1-24	20	20	24	32	20	2.3	-37.5